INTERNATIONAL MONETARY FUND

Research Department

What Hinders Investment in the Oil Sector?

By Kalpana Kochhar, Sam Ouliaris, and Hossein Samiei

Approved by Raghuram G. Rajan

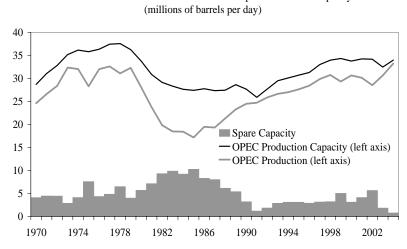
February 22, 2005

		Contents	Page
I.	Bacl	kground	1
II.	Obst	tacles to Investment	2
	A.	Price and Demand Uncertainties	2
	B.	Specific Constraints in the Case of Oil-Exporting Countries	2
	C.	Downstream Investment	3
III.	Prospects for Future Investment		
	A.	OPEC Producers	
	B.	Non-OPEC Producers	5
IV.	Conclusions		
Anne	x 1. F	Foreign Investment in Upstream Oil Sector of Selected Countries	7

WHAT HINDERS INVESTMENT IN THE OIL SECTOR?¹

I. BACKGROUND

- 1. Following substantial increases during the 1970s and early 1980s, productive capacity in the oil sector has stagnated relative to the growth in global oil demand. In particular, OPEC's current capacity is lower than 1978 levels. Despite some recent pickup, upstream investment has been held back by low and unpredictable real prices, substantial excess capacity, and political/institutional constraints.
- 2. The resulting reduction in spare capacity has increased the sensitivity of oil prices to actual/potential supply disruptions. Higher demand for OPEC oil has been met by significant draws on OPEC surplus capacity—estimated at around 10 mbd in 1985. Global spare capacity fell below 1.5 mbd at the end of 2004 owing to exceptionally strong growth in oil demand of around 2.7 mbd—the largest increase since 1976.



OPEC Crude Oil Production with Total and Spare Production Capacity

Sources: United States Dep't of Energy, International Energy Agency, and IMF Staff

- 3. Looking ahead, crude oil is likely to remain a major source of energy over the next three decades, requiring large upfront investments. Moreover, conventional non-OPEC production is expected to peak around 2010 owing to rapid depletion of existing fields and net declines in proven reserves. As such, most of the incremental capacity will need to come from OPEC, which presently controls around 80 percent of proven oil reserves (or 70 percent if Canadian tar sands are included).
- 4. **Against this background, this note outlines the obstacles to investment by international and national oil companies** (IOCs and NOCs). It identifies a number of different types of impediments: those affecting all investors, such as the level and volatility of prices and the size of spare capacity; those specifically affecting NOCs, for example funding and technological obstacles; those limiting investment opportunities for IOCs, such as limits on foreign investment and taxation policies in oil exporting countries; and lastly those relating to environmental regulations (especially in downstream projects).
- 5. The note also assesses the prospects for increased investment and higher spare capacity. It argues that, given their large share of oil reserves and low production costs, the

_

¹ A summary version of this note will also appear in the Board Paper on Oil Market Developments and Policy to be discussed by the Board in early March.

behavior of Middle Eastern members of OPEC is key to future capacity expansion in the oil sector. Although non-OPEC countries have some incentive to respond to the higher prices by increasing investment and production, they are ultimately constrained by their lower reserves. Uncertainties about OPEC's investment behavior and its cost advantage are also likely to remain a disincentive.

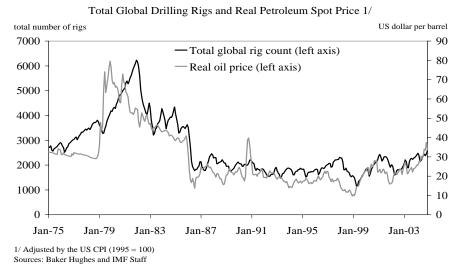
II. OBSTACLES TO INVESTMENT

A. Price and Demand Uncertainties

6. Low real oil prices of the past two decades were a major factor in restraining upstream

investment. In the absence of detailed investment data, especially for OPEC members, investment is proxied by a measure of rig activity.

7. The unpredictability and volatility of oil prices and demand have also contributed to low investment, by



blurring the distinction between transitory and permanent price movements and hence permanent cash flows. Given the large upfront outlays involved, the long gestation periods, and the irreversible nature of investment in the oil sector, uncertain cash flows tend to delay additions to productive capacity. Investment decisions are further complicated by the unpredictability of long-term crude oil demand and its sensitivity to global growth, national policies toward the energy sector, and the rate of development and adoption of new technologies. For example, lower-than-expected demand in the 1980s led to significant increases in spare capacity amongst OPEC members.

B. Specific Constraints in the Case of Oil-Exporting Countries

8. Competing demands for social and infrastructure expenditures and, in some cases, high public debt levels has limited the funds available for investment in the oil sector. NOCs are generally required to surrender oil revenues to the government (for example in Saudi Arabia since 1983) and compete with other state-owned companies for funds, with the final allocation not necessarily based on contribution to revenues or profitability. Increased financial autonomy for NOCs could be a solution, but this could complicate overall fiscal management. NOCs' ability to obtain credit for investment from

private capital markets is often limited by a lack of transparency and perceptions that these companies are inefficient.²

- 9. Limited openness to foreign investment is often a major disincentive for international oil companies (Annex 1). A large share of the world's easily exploitable oil reserves lie in the Middle East. However, major oil exporters like Saudi Arabia and Kuwait (and outside the Middle East, Mexico) remain largely closed to foreign investment, while in other countries, such as Iran, complex production-sharing and buyback deals discourage IOC involvement. For their part, IOCs have contributed to the problem by showing limited understanding of the nature of the host countries' dependence on oil and their strategic objectives. Limited foreign participation in investment has also prevented some countries from fully benefiting from the major technological advances that have taken place in the past two decades in the oil sector. These are mostly patented by U.S.-based international oil service companies.
- 10. Uncertainty about licensing and fiscal terms offered by host governments could also impede foreign investment. The rate of government take (taxes and royalties as a share of profits) varies considerably between countries according to the maturity of the upstream sector, short-term economic and political factors and investment risk. Government take is typically lower in regions with a mature oil industry and relatively high extraction costs, such as the North Sea, and highest in those countries with the largest production potential and lowest development costs. In addition, scarcity of funds sometimes forces the host government to raise taxes and royalty rates after the investment is completed—at the risk of discouraging further investment. Frequent changes that retrospectively affect the taxation of sunk investments force investors to raise their hurdle rates for future investment decisions to levels that are high enough to accommodate the higher perceived risk. Recent increases in royalties and taxes in Venezuela, Russia, and Kazakhstan, for example, will add to government revenues but could discourage investment by IOCs.
- 11. **Foreign participation has also been affected by geopolitical developments**—in particular, political tensions in Iraq, Venezuela, and Nigeria, and economic sanctions on Iran, Libya, and Iraq—which have increased perceptions of higher medium-term risk.

C. Downstream Investment

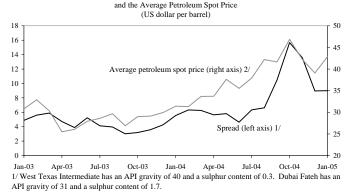
12. **Downstream investment (pipelines, refineries, tankers) has also lagged behind** the growth in global oil demand in recent years, contributing to bottlenecks in derivative products markets (such as gasoline and distillates) and weakening the ability of the oil market to deal with temporary imbalances. Global oil refining capacity is only slightly above 1980s levels. Shipping charges also rose substantially in 2004.

² In this context, increased transparency as countries adopt the Extractive Industries Transparency Initiative (EITI) could also encourage FDI.

13. Existing refining capacity, especially in developing countries, is biased against

distillation of heavy crude oil. This bias contributed to a significant rise in light-heavy crude oil price spreads in 2004, when the marginal barrel from OPEC was heavy, and light sweet crudes were in limited supply due to temporary supply disruptions.

14. The main obstacle to downstream activity in industrial countries has been environmental considerations. Worries about the harmful effects on the environment are raising the risk of investment in



Spread between the West Texas Intermediate and Dubai Fateh Crude Oil Spot Price

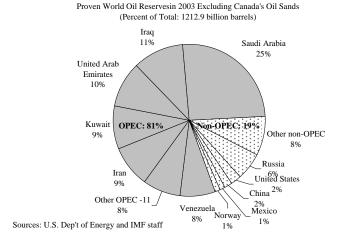
2/ Simple average of the West Texas Intermediate, Dated Brent, and Dubai Fateh spot crude oil prices. Source: Bloomberg and IMF Staff

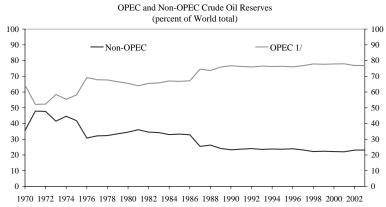
several countries. This is especially the case in the U.S., where strict environmental standards make it extremely difficult to justify the building of new refineries. The last refinery built in the U.S. was in 1976. Even when investment is allowed, environmental regulations and policies may drive up capital costs, causing delays.

III. PROSPECTS FOR FUTURE INVESTMENT

15. Extensive investment in the oil sector will be required to meet future oil demand and maintain sufficient spare capacity, especially as countries like China and India industrialize. The investment cost is conservatively estimated by the IEA to be around US\$90 billion per year out to 2030.

Given available 16. information on proven reserves and the current state of technology, OPEC's share of world production is projected to increase over time. The location of proven world crude oil reserves is far more concentrated in OPEC countries—especially those in the Middle East—than current world production. Moreover, non-OPEC reserves are being depleted at a faster rate than those available to OPEC. While





Note: Numbers above may not match the numbers presented in the pie chart due to disparities between data sources.

1/ OPEC prior to 1979 is an estimate based on petroleum reserve rowth rates for various regions. Sources: British Petroleum Statistical Review and IMF Staff

additional reserves could be found—facilitating an increase in non-OPEC production (as in the 1970s)—non-OPEC reserves as a percentage of proven global reserves have declined significantly during the past three decades.

17. **Also, OPEC has a significant cost advantage over non-OPEC producers.** The cost advantage is expected to widen as non-OPEC producers try to preserve their reserve base by moving more into higher-cost off-shore projects.

A. OPEC Producers

- 18. **OPEC's official policy is to balance the market and maintain oil price stability.** This policy is based on the idea that prices should be sufficiently high to provide adequate revenue and incentives for additions to capacity, but not too high to encourage aggressive supply responses from non-OPEC producers and permanent shifts by consumers toward non-conventional sources of oil (for example, Canadian tar sands) or alternative energy sources.
- 19. Looking ahead, OPEC's targeted level of spare capacity may not be sufficient to stabilize the market. OPEC has indicated that it will continue to be the "supplier of last resort" and aim for at least 1.5 million barrels of spare capacity. This level, however, is unlikely to be sufficient to stabilize prices and deal with potential supply disruptions. Since 1973, there have been some major disruptions. The 1978/79 Iranian revolution resulted a shortfall of approximately 5.6 mbd for a period of 6 months, while the 1991 Gulf crisis reduced output by over 4 mbd. In both instances, spare capacity was well above the target level of 1.5 million barrels per day. As such, a level of spare capacity in excess of 3-4 mbd might be needed to act as a stabilizing influence on markets.

B. Non-OPEC Producers

- 20. **Non-OPEC oil producing countries' investment behavior will ultimately be constrained by their access to proven reserves.** According the most analysts, non-OPEC production will likely peak by 2010. While Russia's output has increased significantly since the 1990s, the rate of growth in production is expected to decline. Substantial capacity increases are likely only in West Africa. Meanwhile, high oil prices and OPEC's possible wait-and-see approach should encourage non-OPEC producers to increase capacity, but uncertainties regarding OPEC's investment behavior and its ability to produce low cost oil would remain a disincentive.
- 21. As for IOCs, while drilling activity seems to have increased recently, at present there is insufficient evidence to suggest that they are ramping up their investment plans. While oil companies' indebtedness is low and dividends and buybacks have increased, capital expenditure has only modestly grown. IOCs may also be constrained by years of cost cutting—owing to low oil prices—which has resulted in shortage of qualified staff and equipment.
- 22. **IOCs also appear to be cautious in revising their price expectations.** While long-dated futures prices remain well above \$30 and prospects for demand remain strong, major oil companies' pricing assumption is in the \$20-25 range, reflecting historical averages.

IV. CONCLUSIONS

- 23. Although higher oil prices, if they persist, should encourage investment in the oil sector, many impediments remain. These include the experience with the large spare capacity overhang in the 1980s, and the high cost and long gestation periods of investments in the sector. Moreover, the role that OPEC will continue to play as a market maker may prevent a quick pickup.
- 24. **As a result, the market is likely to remain tight over the medium term, requiring significant increases in OPEC production.** The IEA projects demand to grow rapidly—especially from developing countries—by around 38 mbd by 2030. With non-OPEC production expected to increase by only 8 mbd over this period, the call on OPEC will double relative to today's levels.
- 25. Of course, future improvements in technology and market forces (especially higher oil prices) could increase non-OPEC oil production and energy efficiency, thereby reducing demand for OPEC oil. However, such improvements are difficult to predict and, based on current trends, OPEC appears likely to maintain its reserves and cost advantages over non-OPEC producers—even when non-conventional oil (such as Canadian tar sands) becomes viable.
- 26. As for downstream investment, refinery capacity in industrial countries will likely remain constrained by environmental concerns. Additions to refining capacity, therefore, will likely be concentrated in developing countries. Countries like India are already exporters of refined products and demand for their exports may increase over time.

Annex 1. Foreign Investment in Upstream Oil Sector of Selected Countries					
Country	Foreign Participation allowed?	Type of Participation			
Algeria	Yes	Joint Ventures or Partnership			
		Production Sharing Contract			
		Risk Service Contract			
Angola	Yes	Commercial Company or Consortium (similar to joint venture			
		arrangements with the national oil company, Sonangol)			
		Production Sharing Contract			
Indonesia	Yes	Production Sharing Contract			
Iran	Yes	Buyback schemes (similar to risk service contract)			
Iraq	Yes	Status Unclear, But Production Sharing Contract favored			
Kuwait	No	Consideration of allowing Buyback schemes ongoing.			
Libya	Yes	 Exploration and Production Sharing Contract 			
Mexico	No	Not Applicable			
Nigeria	Yes	> Joint Ventures			
		Production Sharing Contract			
		Service Contract			
Qatar	Yes	Service Contract			
		Production Sharing Agreements			
Saudi Arabia	No	Not Applicable			
United Arab Emirates	Yes	Concession rights (up to 90% of oil produced is from joint			
		ventures involving the national oil companies)			
Venezuela	Yes	 Operating Service Agreement (same as service contracts) 			
		Risk/Project Sharing Agreement (this is a blend between joint			
		ventures and Production Sharing Contracts. The exploration stage			
		is conducted as a PSC, while the development and production			
		stage is conducted as a joint venture).			
1		Strategic Associations (same as Joint Ventures)			
	3.6 14 135 14	of Various Famiga Darticination Arrangements			

Merits and Demerits of Various Foreign Participation Arrangements

Joint Ventures (JVs)

JVs are partnerships between the National Oil Company (NOC) and one or more International Oil Companies (IOCs). The partners share the exploration and production costs in the proportion of their equity stakes. If exploration is successful, oil produced is shared in the proportion of the partners' equity stakes. Usually, the NOC has majority shareholding.

Merits

- -Joint risk-sharing between the NOC and the IOCs.
- -IOCs are granted concession rights to oil produced for a long period.

Demerits

- NOCs delay payment of their portion of the costs.
- -Interference of the NOC in the running of the JV operation with IOCs needing to obtain permission from NOC before any major capital spending can take place.

Production Sharing Contracts(PSCs)

Under the terms of PSCs, IOCs fund all the operations and profits are shared according to the agreed terms after the company has recouped its expenditure.

Merits

- -IOCs enjoy increased autonomy in running the exploration and production operations.
- -Allows for the rapid recovery of invested sunk cost by the IOC.
- -It is considered the most attractive investment model by IOCs and has been successful in attracting foreign investment in most countries.

Demerits

- -IOCs bear all the exploration risks. This is an ambivalent point as NOCs regard this as a merit of PSCs, since they are not exposed to any exploration risk under the model.
- -Under PSCs, IOCs only have prospecting rights on an oil field for a relatively short period, usually 30 years.

Service Contracts

Under service contracts, the IOC (contractor) funds finances and manages exploration, and may recover his investment plus an agreed mark up, all in crude oil. The exploration period is not to exceed 5 years, and if no oil is found the contract is terminated and the IOC loses his investment.

Merits

-IOCs enjoy maximum autonomy in exploration. -The relatively short exploration period will spur IOCs to invest in exploration quickly.

Demerits

- -The reward received by IOCs is not commensurate with the risk they face. IOCs bear all of the exploration risks, but do not get any share of the profit oil.
- This system by offering a fixed rate of return (in Iran, this is usually around 15%-18%), implies that NOC bears all the risk of low oil prices.
- -The structure of the model could result in a lack of cost consciousness, especially after oil is discovered with the IOC incurring cost frivolously, knowing that cost incurred will be reimbursed at a mark-up.

-Not considered attractive by IOCs.

Sources: Barrows' "Basic oil laws and concession contracts: original texts for various regions."