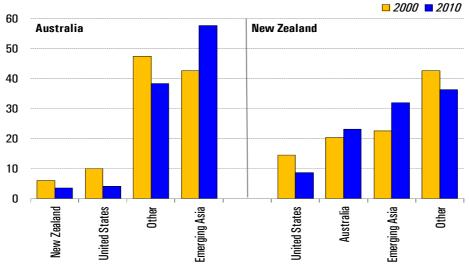
Australia and New Zealand: Exports by Destination

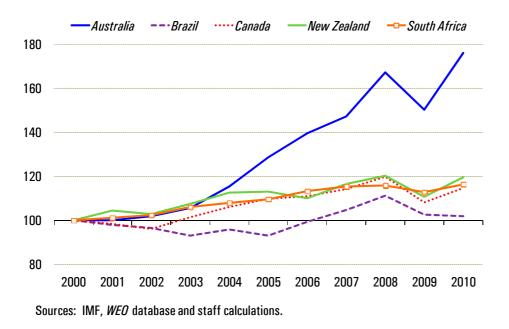
(In percent of total exports of goods)



Sources: Haver Analytics; and IMF staff calculations.

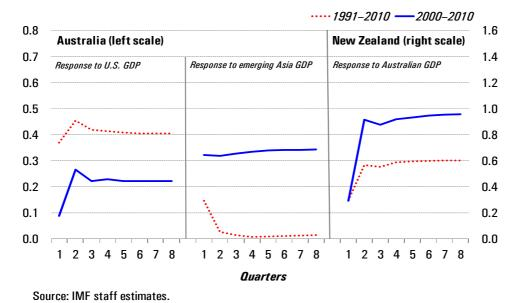
Terms of Trade: Goods and Services

(Index; 2000 = 100)



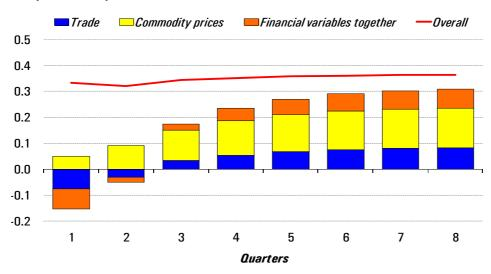
Australia and New Zealand GDP: Accumulated Response to Shocks to Trading Partner GDP

(In response to 1 percent shock)

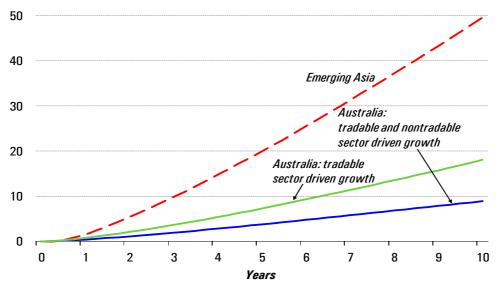


Australia: Accumulated Response of GDP to Shocks to Emerging Asia

GDP, 2000–10 (In response to 1 percent shock)



Source: IMF staff estimates.



Impact of Emerging Asia's Growth on Australia's Growth

(Percent deviation from baseline)

Source: IMF staff estimates.