INTERNATIONAL MONETARY FUND





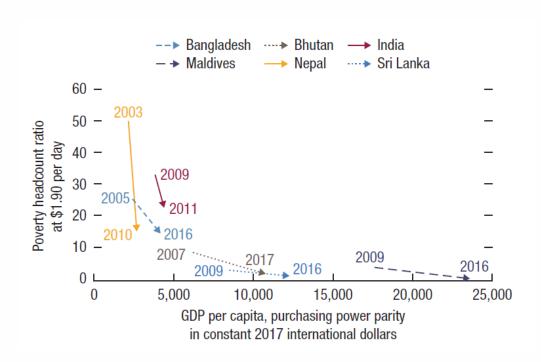
Social Protection Reforms in South Asia

Bazlul H Khondker and Emmanouil Kitsois

JANUARY 6, 2023

Social Protection Reforms in South Asia

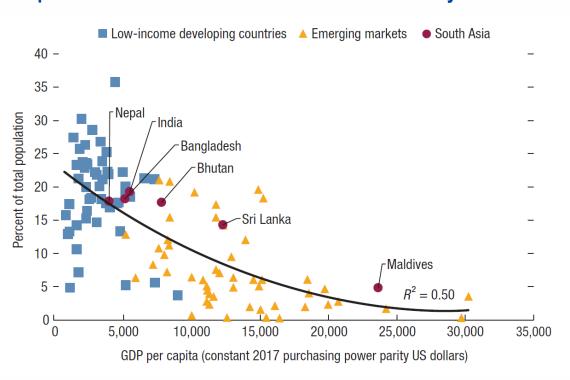
Poverty Head Count Ratio and GDP Per Capita



Sources: IMF's World Economic Outlook Database; and World Bank's World Development Indicators Database.

Note: Poverty head count ratio at \$1.90 per day is the percentage of the population living on less than \$1.90 per day at 2011 international prices.

Population Vulnerable to Multidimensional Poverty

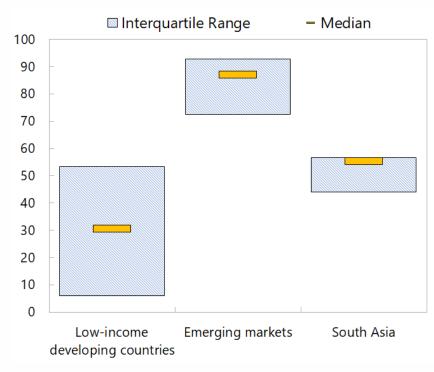


Sources: IMF's World Economic Outlook Database; and United Nations Development Program 2021.

IMF | Asia and Pacific Department

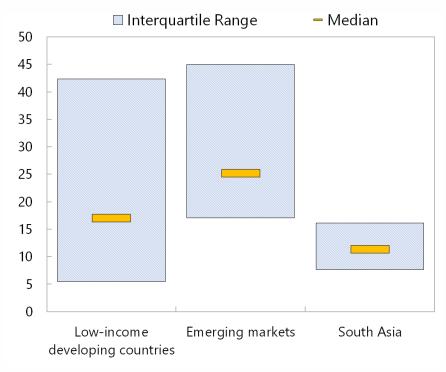
Social Protection Reforms in South Asia

Social Protection: Coverage, 1st Quintile



Sources: World Bank's ASPIRE Database. Note: Data are for the latest year available.

Social Protection: Adequacy, 1st Quintile

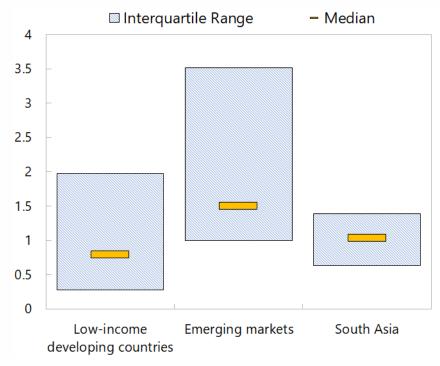


Sources: World Bank's ASPIRE Database. Note: Data are for the latest year available.

IMF | Asia and Pacific Department

Social Protection Reforms in South Asia

Social Assistance: Spending in Percent of GDP



Sources: World Bank's ASPIRE Database. Note: Data are for the latest year available.

Conclusions

- How can South Asia tackle the risks of rising inequality and poverty in the post-COVID era?
- Steps that could help strengthen social protection include:
 - Expanding social protection and labor market programs to improve their adequacy and coverage.
 - Addressing inefficiencies in social protection delivery.
 - Expanding government-to-person social transfers.
 - Better aligning the design of social protection with South Asia's demographic and labor market structure.

IMF | Asia and Pacific Department