

INTERNATIONAL MONETARY FUND

IMF Country Report No. 20/191

THE BAHAMAS

June 2020

REQUEST FOR PURCHASE UNDER THE RAPID FINANCING INSTRUMENT—PRESS RELEASE; STAFF REPORT; AND STATEMENT BY THE EXECUTIVE DIRECTOR FOR THE BAHAMAS

In the context of The Bahamas—Request for Purchase under the Rapid Financing Instrument (RFI), the following documents have been released and are included in this package:

- A Press Release including a statement by the Chair of the Executive Board.
- The Staff Report prepared by a staff team of the IMF for the Executive Board's
 consideration on June 1, 2020, following discussions that ended on May 15, 2020, with
 the officials of The Bahamas on economic developments and policies underpinning
 the IMF arrangement under the RFI. Based on information available at the time of
 these discussions, the staff report was completed on May 26, 2020.
- A Statement by the Executive Director for The Bahamas.

The IMF's transparency policy allows for the deletion of market-sensitive information and premature disclosure of the authorities' policy intentions in published staff reports and other documents.

Copies of this report are available to the public from International Monetary Fund • Publication Services PO Box 92780 • Washington, D.C. 20090 Telephone: (202) 623-7430 • Fax: (202) 623-7201 E-mail: publications@imf.org Web: http://www.imf.org Price: \$18.00 per printed copy

International Monetary Fund Washington, D.C.



PR 20/231

IMF Executive Board Approves a US\$ 250 Million Disbursement to The Bahamas to Address the COVID-19 Pandemic

FOR IMMEDIATE RELEASE

- The IMF Executive Board approved The Bahamas's request for emergency financial assistance of about US\$250 million to help meet the urgent balance-of-payments needs stemming from the COVID-19 pandemic.
- The COVID-19 pandemic comes on the heels of the widespread destruction caused by Hurricane Dorian in September 2019. Coupled with domestic containment measures, the collapse in tourism will cause a deep recession.
- The Bahamian authorities have taken timely and targeted measures to boost health spending and mitigate the socio-economic impact of the pandemic, supporting jobs and vulnerable segments of the population.

Washington, DC – June 1, 2020. The Executive Board of the International Monetary Fund (IMF) approved a disbursement in the amount of SDR 182.4 million (about US\$250 million, 100 percent of quota) for The Bahamas under the Rapid Financing Instrument (RFI). These resources will help meet the urgent balance of payments needs stemming from the COVID-19 pandemic, boost resources for essential COVID-19-related outlays and catalyze additional support from development partners.

The Bahamas faces an unprecedented crisis as it battles the fallout from two consecutive large shocks. It was just recovering from the widespread destruction caused by Hurricane Dorian in the fall of 2019, when the COVID-19 pandemic led to a sudden stop in tourism, causing a deep recession and creating large external and fiscal financing needs.

To contain the outbreak and mitigate the impact on the economy, the Government of The Bahamas declared a state of emergency in March, closed air and sea borders, and established an Economic Recovery Committee to guide the country's COVID-19 response and recovery efforts. The authorities have introduced targeted fiscal measures to support the healthcare system, employment and the most vulnerable segments of the population.

Following the Executive Board's discussion of The Bahamas, Mr. Tao Zhang, Deputy Managing Director and Acting Chair, issued the following statement:

"The Bahamas was just recovering from the widespread destruction caused by Hurricane Dorian in the fall of 2019, when the pandemic led to a sudden stop in tourism, generating sizable fiscal and external financing needs. The economic outlook remains subject to an unusually high degree of uncertainty.

"The authorities' policy response to the COVID-19 crisis is appropriate, including the timely adoption of targeted fiscal measures to boost health spending, support jobs and vulnerable segments of the population. Once the present crisis subsides, significant and determined

fiscal consolidation will be needed to achieve the targets specified under the Fiscal Responsibility Act.

"The Central Bank of The Bahamas' focus on maintaining an adequate level of international reserves is welcome. While efforts to maintain the flow of credit in the economy are warranted, the temporary relaxation of prudential regulations should continue to be accompanied by close monitoring of NPL classification and prudent risk management practices.

"The disbursement under the RFI will help boost resources for essential COVID-19related outlays, strengthen reserves and catalyze additional support from other international financial institutions, development partners, and the private sector.

"Looking beyond the crisis, it would be important for the authorities to resume their ambitious reform agenda including enhancing public financial management and SOE governance, advancing revenue administration reforms and continuing to improve the effectiveness of the AML/CFT framework. Strengthening resilience to natural disasters also remains a priority."



INTERNATIONAL MONETARY FUND

THE BAHAMAS

May 26, 2020

REQUEST FOR PURCHASE UNDER THE RAPID FINANCING INSTRUMENT

EXECUTIVE SUMMARY

Context. The Bahamas faces an unprecedented crisis as it battles the fallout from two consecutive large shocks. It was just recovering from the widespread destruction caused by Hurricane Dorian in the fall of 2019, when the COVID-19 pandemic led to a sudden stop in tourism, creating large fiscal and external financing needs. The authorities' policy response to the pandemic has been timely, but limited fiscal space constrains the ability to pursue a deeper emergency response.

Crisis Response. The government has declared a state of emergency and established an Economic Recovery Committee to guide the country's COVID-19 response. The authorities have introduced targeted fiscal measures—amounting to about 4 percent of GDP—to support the healthcare system, employment and the most vulnerable segments of the population. The central bank has focused on protecting the peg to the U.S. dollar, and encouraged banks to consider loan moratoria.

Request for Fund Support. The authorities are requesting emergency financial support under the Rapid Financing Instrument (RFI) of 100 percent of quota (SDR 182.4 million or about \$252 million). The RFI is the appropriate instrument for The Bahamas at this juncture, given the urgent balance of payments and fiscal financing needs, the temporary difficulty in accessing international capital markets, and the high degree of uncertainty regarding the duration and scale of the COVID-19 pandemic. The external financing needs are estimated at about 9 percent of GDP in 2020. To address the urgent fiscal needs, the central bank will on-lend the disbursement to the Ministry of Finance. Staff is confident that the authorities will pursue appropriate policies for alleviating the impact of the pandemic, based on the country's strong track record. The Bahamas is assessed to have sustainable debt and adequate capacity to repay the Fund.

Policy recommendations. Once the crisis wanes, the focus needs to shift to rebuilding buffers and strengthening resilience. The authorities' commitment to the medium-term targets under the Fiscal Responsibility Act will be critical to anchoring fiscal policy. Putting in place mandatory hurricane insurance and strengthening the social safety net will enhance resilience to natural disasters. Developing domestic debt markets will help improve monetary transmission. Timely resolution of legacy debt in the financial sector, completing legislative reforms of the crisis management frameworks, and continuing to improve the effectiveness of the AML/CFT framework are key priorities.

Approved By
Aasim M. Husain
(WHD) and Chris Lane
(SPR)

This report was prepared by Anke Weber (Mission Chief), Serhan Cevik, Manuk Ghazanchyan, and Atsushi Oshima (all WHD), with assistance from Sheng Tibung and Tianle Zhu. Discussions were held remotely during May 12–15, 2020, with Deputy Prime Minister Turnquest, Governor Rolle, and other senior officials. Garima Vasishtha (OED) participated in the discussions.

CONTENTS

RECENT DEVELOPMENTS AND OUTLOOK	3
RISKS	4
AUTHORITIES' RESPONSE TO THE CRISIS	5
POLICY RECOMMENDATIONS	8
DEBT SUSTAINABILITY	7
MODALITIES OF SUPPORT	9
AUTHORITIES' VIEWS	10
STAFF APPRAISAL	12
TABLES	
1. Selected Social and Economic Indicators	13
2a. Operations of the Central Government (In millions of Bahamian dollars)	14
2b. Operations of the Central Government (In percent of GDP)	
3. Balance of Payments	
4. Summary Accounts of the Central Bank and the Financial System	
5. Financial Soundness Indicators for the Banking System	
6. External Financing Requirements, 2019–2020	
7. Indicators of Capacity to Repay the Fund, 2020–2025	20
ANNEX	
I. Debt Sustainability Analysis	21
APPENDIX	
I. Letter of Intent	28

RECENT DEVELOPMENTS AND OUTLOOK

- 1. The COVID-19 shock comes on the heels of the devastation caused by Hurricane Dorian. On September 2–3, 2019, Hurricane Dorian, the strongest storm in The Bahamas' recent history, caused substantial loss of life and severe damage exceeding 25 percent of GDP. About eight months later, just as the economy started showing signs of recovery, the COVID-19 pandemic has led to an unprecedented sudden stop in tourism and a deep contraction in economic activity. While The Bahamas made notable progress in pursuing fiscal consolidation through a rules-based framework, Hurricane Dorian required directing fiscal resources to recovery and reconstruction. The focus has now shifted to public health measures and a stimulus package to protect jobs and the most vulnerable segments of the population.
- 2. The pandemic is expected to lead to a deep recession in 2020. As of late-May, the number of confirmed cases of COVID-19 reached 100, with 11 fatalities. The government declared a national state of emergency on March 17 and closed air and sea borders to incoming passengers. Curfews on weekdays with full lockdowns during weekends will remain in place at least through the end of June. As a result of these containment efforts and given the damage caused by Hurricane Dorian, the economy is expected to contract by 12.5 percent in 2020, with unemployment climbing from 10.7 percent in 2019 to over 20 percent. Even though banks remain well capitalized, with high liquidity ratios, the recession will further increase non-performing loans (NPLs), which stood at 7 percent at end-2019. Consumer price inflation is expected to decline to 2.1 percent in 2020, from 2.5 percent in 2019, due to the collapse in commodity prices.
- 3. A gradual recovery should take hold in 2021, assuming that the pandemic fades and global containment efforts can be gradually unwound. Tourist arrivals are expected to recover strongly in 2021 but reaching pre-crisis levels will take time. With the removal of domestic containment measures, post-hurricane reconstruction activity is expected to regain momentum. These developments should lead to a rebound in real GDP growth of about 8 percent in 2021, but the recovery will be gradual with the economy reaching its pre-pandemic level only by end-2023. Inflation is expected to increase to 2.5 percent in 2021, along with the economic recovery, and converge towards 2 percent in the long run.
- 4. The Bahamas faces a pronounced balance-of-payments shock. The current account balance is expected to deteriorate to a deficit of 17 percent in 2020, from a surplus of 0.7 percent in 2019. Although lower international oil prices and reduced imports will help the trade balance, these effects are more than offset by the sudden stop in tourist arrivals. On the financial account, foreign direct investment (FDI) inflows are expected to halve. Gross international reserves have been boosted by hurricane insurance payouts of about 8 percent of GDP in 2019 and 2020. The result is an external financing need of about US\$1 billion. It is expected that financial support from the Fund and other international financial institutions (IFIs), notably the Inter-American Development Bank

¹ The number of unemployment beneficiaries increased from 725 in August 2019 to over 20,000 (or about 12 percent of the workforce) as of April 28, 2020, indicating an unprecedented rise in joblessness.

(IDB) and the Caribbean Development Bank (CDB), will be able to bridge about 60 percent of this financing gap, helping contain the still-significant drawdown of international reserves. Reserves are expected to decline to about US\$1.3 billion in 2020 and to remain at similar levels thereafter.

The Bahamas: Impact of CO	VID-19 and Hurri (In millions of U.S.		ance of Pay	ments
	(III IIIIIIIOIIS OI O.S.	2020		
	Pre-hurricane/pandemic	Post-hurricane/pandemic		Change
		_	mIn US\$	percent of GD
Current account balance	-1359	-1953	-594	(5.2
Exports of goods and services	4924	1765	-3159	(27.8
Services (including travel)	4151	1371	-2780	(24.5
Exports (including re-exports)	773	394	-379	(3.3
mports of goods and services	-5789	-3367	2422	21.3
Services (including travel)	-2331	-1458	872	7.7
Imports (including goods procured in ports)	-3459	-1909	1550	13.6
Oil	-487	-188	299	2.6
Capital goods	-827	-741	86	0.8
Other	-2145	-979	1166	10.3
Foreign direct investment	555	265	-290	(2.5
Other investment (including government borrowing)	829	701	-128	(1.1
Government	47	647	600	5.3
Other private flows including domestic banking	781	54	-728	(6.4
BOP financing needs			-1012	(8.9
Financing 1/			1012	8.9
MF (RFI)			252	2.2
DB			180	1.6
CDB			50	0.4
MIGA guaranteed commercial loans			88	3.0
International reserves 2/			442	3.9
Sources: The Bahamian authorities; and IMF staff calculations.				
1/ Part of the financing by other IFIs that is related to hurricane I associated with the World Bank's Multilateral Investment Guaran discussion, about 40 percent (of which 20 percent are investment	tee Agency (MIGA) will be ex	ternally issued and disbursed in	2020. Of the \$320	
2/ The change in reserves under the pre-hurricane/pandemic was	s an increase in the amount o	f about US\$25 million.		

RISKS

5. The main risks facing The Bahamas arise from a more severe and long-lasting COVID-19 pandemic and vulnerability to future hurricanes. The impact of the pandemic depends on its propagation and duration, the success of global and local containment measures, and the effectiveness of policy responses. Disruption of international supply chains, tourism, and travel (including within the archipelago) could have deeper effects than currently expected. The human and economic costs of the local outbreak could also be substantial, given limited capacities of the healthcare system. Vulnerability to hurricanes persists, especially as fiscal and financial buffers are used to respond to Hurricane Dorian and the COVID-19 pandemic.

AUTHORITIES' RESPONSE TO THE CRISIS

6. As part of a comprehensive pandemic response strategy, the authorities have

established Economic Recovery, Tourism Response, and National Food Committees.

The Economic Recovery and Tourism Response Committees will guide the country's COVID-19 response and advise on ways to jumpstart the economy following the crisis, with a focus on job-creation and stimulating small business development, especially in the tourism industry. The Food Committee will enhance the collaboration among public institutions, the private sector and civil society organizations to improve food distribution, especially to the most vulnerable groups.

7. Fiscal policy has appropriately shifted toward providing economic relief to mitigate the impact of pandemic. The authorities have introduced temporary fiscal measures of about 4 percent of GDP in

		To	otal
Measure	Details	B\$ Mln	% GDP
Tax Credit & Tax Deferral Programme To Support Business Payroll.	Companies with a minimum of 25 employees and annual sales of B\$3 million retaining at least 80 percent of staff	180	1.5
Business Continuity Loan Program for Small Businesses And Payroll Grants	Loans ranging from \$5k to \$300k, to cover operating costs.	80	0.7
Subvention to key SOEs	\$3M per month for BPL; \$4M per month for WSC	63	0.5
Health Care 1/		45.2	0.4
Income Support to Self-Employed	\$200 per week; valid business license	43.2	0.4
Social Assistance-Food Vouchers	B\$100 every second week will be targeted primarily to persons within the hospitality industry.	24	0.2
Family Island Emergency Order Execution	Specifically to be used for any COVID- 19 related expenditure	1.8	0.0
Total		437.2	3.7
Sources: Ministry of Finance; and IMF staf	f estimates		

response to the COVID-19 outbreak to support healthcare infrastructure, employment, small and medium enterprises, and vulnerable groups in the population. These measures come on top of the recovery and reconstruction outlays and tax exemptions following Hurricane Dorian.

8. The fiscal position is expected to deteriorate sharply this fiscal year and next. To accommodate some of the increased fiscal needs, the FY2020/21 budget introduces current

spending cuts of 20 percent across ministries, excluding interest expenses and the wage bill, to be achieved through postponing non-priority programs and improving efficiency. State-owned enterprises (SOEs) need to identify savings for FY2020/21 (such as introducing user fees or cutting operating costs). A sin tax may be imposed

The Bahamas: Additional Meas (In millions of Baha		1 Budget
(**************************************	FY2020/21 Draft Budget	IMF Projection
Excise taxes (Sin tax)	30	30
Current spending (cuts)	300	195
of which: SOE spending (cuts)	21	11
Capital expenditure increase1/	122	50
Sources: Bahamian authorities; and IMF staff calculation.		
1/ Capital expenditure includes capital transfers to public	sectors.	

for one year on items deemed harmful (including alcohol and tobacco). Excise rates on these products could rise by 10 percent and B\$5 per gallon, yielding about B\$30 million in additional revenues in FY2020/21. Staff estimates that the additional measures could yield total savings of about B\$175 million in FY2020/21. As a result, staff projects the overall deficit at 6.7 and 9.5 percent of GDP in FY2019/20 and FY2020/21, respectively.

- 9. The increased fiscal needs will be financed by a combination of domestic and external debt issuance, as well as financial support from the Fund and other IFIs. Despite the recent S&P downgrade by one notch to "BB", The Bahamas is expected to continue to have access to international bond markets albeit at significantly higher rates than before. The authorities plan a long-term external bond issuance in FY2020/21. They are also seeking two guarantees from the World Bank's Multilateral Investment Guarantee Agency (MIGA) for COVID-19 healthcare expenses and capital spending. The associated guaranteed commercial bank loans would have maturities exceeding 5 years. Discussions are ongoing with the IDB for new credit facilities amounting to \$320 million in FY 2020/2021 for policy loans and investment loans, with maturities exceeding 20 years.
- 10. The authorities have put in place contingency plans to protect priority spending. In addition to the current expenditure cuts and proposed increase in excise taxes in the FY2020/21 budget, they are reviewing public expenditure (including by SOEs) to allow the government to reprioritize spending flexibly and timely should downside risks materialize. The Ministry of Finance is also proposing a temporary tightening of expenditure controls across ministries and agencies in order to reduce non-priority spending. Freezing wages and payroll increments could provide substantial savings, especially over the medium-term.
- 11. The authorities remain committed to fiscal consolidation over the medium term as specified under the Fiscal Responsibility Act (FRA). The government activated the escape clause of the FRA after Hurricane Dorian hit the country. This allows the authorities to postpone the achievement of their fiscal consolidation targets (a fiscal deficit of 0.5 percent of GDP by FY2020/21 and a public debt-to-GDP ratio of 50 percent by FY2024/25) by four years. The COVID-19 crisis will delay reaching these targets further, but the authorities are steadfast to bring the fiscal deficit to 0.5 percent of GDP by FY2026/27 and the debt ratio to 50 percent of GDP by FY2030/31. They will resume various measures when the pandemic fades, including the reviews

(In millio	ons of U.S. Dollars 1/)			
	FY2019	9/20	FY2020)/21
	Pre-hurricane / pandemic 2/	Current	Pre-hurricane / pandemic 2/	Current
Financing needs	193.8	843.6	112.2	1209.
Percent of GDP	1.5	7.1	0.8	10.3
Fiscal deficit	193.8	802.6	112.2	1122.
Percent of GDP	1.5	6.7	0.8	9.5
Chang es in revenue (+: decrease)		504.3		730.
Tax measures for Hurricane Dorian		232.5		169.
Tax measures for Covid-19		60.0		120.0
Shortfall due to the contraction		211.8		440.
Changes in expenditure (+: increase)		104.5		279.
Dorian-related measures		182.7		109.
Covid19-related measures		44.4		134.8
Expenditure cuts		-2743		-194.
Other expenditure policies, net		151.7		230.
Financing support		41.0		87.0
Business continuity Ioan program (COVID-19)		20.0		45.
Temporary support to utility-related SOEs		21.0		42.0
Financing sources	193.8	461.7	112.2	65 9.2
Percent of GDP	1.5	3.9	0.8	5.6
Domestic, net	155.0	533.9	89.8	123.
External, net	388	-722	22.4	535.
Gap	0.0	381.9	0.0	550.
Percent of GDP	0.0	32	0.0	4.7
Potential financing sources		381.9		550.0
IMF		251.9		
IDB 3/		0.08		200.0
CDB		50.0		
World Bank MIGA guaranteed commercial loans				350.6
Memoran du m				
No minal GDP (mil. of US\$)	129509	11965.2	13398.0	11793.
Overall balance (% of GDP)	-15	-6.7	-0.8	-9.
Government debt (% of GDP)	619	723	60.0	82.6
Sources: The Bahamian authorities; and IMF staff calculations.				
1/ Exchange rate of Bahamian dollar and U.S. dollar is fixed to 1.				
2/ "Pre-hurricane/pandemic" refers to the 2019 AIV. 3/ Loans for investment projects are included in "External net"				

of SOE governance, investment incentives, and the pension system, enhancements to public financial management (PFM) to increase expenditure control and efficiency, and revenue administration reforms.

- 12. The authorities plan to follow best practices in procurement and contract awards. The Cabinet recently re-established the Audit Committee to strengthen the implementation of recommendations by internal and external audits. The authorities intend to finalize the Public Procurement Bill—which will modernize the existing procurement system and bring it in line with international best practice—by end-June this year. The new Public Financial Management (PFM) Bill and Public Debt Management Bill are under internal review and will be submitted to Parliament by end-December.
- **13.** The Central Bank of the Bahamas (CBOB) has kept interest rates unchanged and focused on protecting the peg to the U.S. dollar. The CBOB has maintained the policy rate at a historically low level of 4 percent. Recent measures aimed at ensuring liquidity in the foreign exchange market include: (i) suspending dividend payments by domestic and foreign-owned financial institutions; (ii) providing more latitude to commercial banks to supply foreign exchange to the public before approaching the CBOB to replenish such funds²; (iii) suspending access to foreign exchange for international capital market and real estate investments; and (iv) requesting the National Insurance Board (NIB) to repatriate some of its external assets (about \$60 million). Measure (ii) is an easing of a capital flow measure (CFM) on inflows and measures (iii) and (iv) are assessed as a tightening of CFMs on outflows under the IMF's Institutional View (IV).
- **14. The CBOB has encouraged domestic banks and credit unions to consider loan moratoria.** The arrangement provides for a 3-month deferral against repayments on credit facilities that were negatively impacted by the COVID-19 crisis and requires the resumption of payments, with accrued interest, when the financial circumstances of borrowers improve. Some financial institutions have already announced credit support that could extend beyond the 3-month period. The CBOB has provided guidance that loans in good standing before the onset of the pandemic will not be reclassified as a consequence of the deferral against repayments. However, if at the end of the forbearance period loans are not performing, banks will have to reevaluate and reclassify them as needed. Banks have been asked to report monthly on their loan portfolio to enable the CBOB to monitor the impact of the payment deferral on their credit quality.

DEBT SUSTAINABILITY

15. Despite the severe shocks of Hurricane Dorian and COVID-19, public debt remains sustainable. In the baseline scenario, the public debt-to-GDP ratio increases from 61.8 percent in FY2018/19 to 82.6 percent by FY2020/21, and then gradually declines to 79.2 percent over the medium term. The authorities remain committed to pursuing the fiscal targets under the FRA after the pandemic wanes. Nevertheless, considering the expected increase in the debt level, the projected debt path remains vulnerable to substantial downside risks, including from a more severe and long-lasting COVID-19 pandemic and vulnerability to future hurricanes. The authorities have extended maturities through financing support from international financial institutions, limiting the

² The CBOB lowered the ceiling on the Bahamian \$ Open Position on foreign exchange transactions to the maximum of 5 percent of Tier-1 capital and removed the more binding limit of \$5 million on net long exposures.

impact on gross financing needs over the medium term but leading to a significant increase in external debt.

POLICY RECOMMENDATIONS

- 16. Staff supports the fiscal measures taken by the authorities to address the fallout from the pandemic. The focus on supporting the health care system, ensuring adequate food supply and protecting employment is appropriate. Transfers in-kind could also be considered to protect undocumented workers. Enhancing transparency by providing a separate reporting mechanism for COVID-19 expenditures, commissioning and publishing an independent, third-party audit, and publishing all public contracts as well as beneficial ownership information on companies that receive pandemic-related procurement contracts, will be critical. Effective implementation of the Public Procurement Bill, Public Financial Management and Public Debt Management Bills will require appropriate staffing of the macro-fiscal and debt management units at the Ministry of Finance. To prevent arrears, expenditure monitoring and reporting should be strengthened through more frequent communication between Ministry of Finance, line ministries and agencies.
- 17. Staff sees some room for monetary easing, but the policy stance should take into account developments in the foreign exchange market. Against the backdrop of a collapse in economic activity and limited inflation pressures, there is some room to lower interest rates. The benefits of doing so have to be weighed against the potential erosion of international reserves and structural bottlenecks in the monetary transmission mechanism. While the recent CBOB interventions could help ensure an adequate level of international reserves, the repatriation of NIB assets needs to be done in a controlled manner that avoids any potential fire-sale dynamics and preserves the NIB's financial position. The CFMs are appropriate under the IV but need to be closely monitored and removed as crisis conditions abate.
- 18. Staff recommends maintaining a balance between supporting economic activity and safeguarding financial stability. Loan moratoria, where considered useful for households and firms to weather liquidity shocks, should be introduced without relaxing current credit risk standards. They need to be targeted to those borrowers affected by the pandemic, to promote transparency and sound risk management, and prevent a potential buildup of financial risks and moral hazard. While moratoria should not lead to automatic reclassification of assets and an increase in loan provisions, the CBOB should provide guidance so banks' estimates of expected credit losses are robust and timely, and ask for regular loan portfolio reviews and risk assessments by banks to measure the pandemic's impact on financial conditions and asset quality.
- 19. Once the present crisis subsides, the focus needs to shift to rebuilding buffers and strengthening resilience:
- **Size and speed of fiscal adjustment.** Decisive and significant fiscal measures are needed to bring public debt on a clear downward path and achieve the fiscal targets under the FRA. Staff calculations suggest that to achieve the FRA debt target by 2030/31, an average primary surplus

of 4 percent would be needed starting in FY2024/2025, with significantly faster consolidation than in the current baseline already beginning in FY2022/23. The exact speed of this adjustment should be calibrated to the economic outlook, subject to scrutiny by the Fiscal Council and parliament approval.

- Composition of fiscal measures. The composition of fiscal adjustment should be carefully balanced to achieve inclusive growth, protect key public services and invest in natural disaster preparedness. Actions to achieve these objectives include containing expenditure growth by further rationalizing the wage bill, advancing the pension reform, and accelerating SOE reforms. On the revenue side, there is significant scope to increase revenue collection by accelerating planned revenue administration reforms and streamlining tax expenditures. Increasing revenues from departure taxes, business license fees, and property taxes should be strongly considered. A well-crafted communication strategy will help foster the credibility of the medium-term fiscal framework.
- Resilience. Introducing mandatory hurricane insurance would strengthen private sector resilience; improving data collection, sharing, and management among agencies would enhance the resilience of the social safety net.
- **FX and monetary policy.** The new Central Bank Law should be adopted to strengthen the CBOB's governance framework. Reducing central bank lending to the government and developing domestic debt markets would help strengthen the transmission mechanism over the medium term.
- **Financial sector policies**. The authorities should ensure timely monitoring and resolution of NPLs, especially in already vulnerable financial institutions and reduce credit market asymmetries by moving ahead with an asset registry and real estate price index, while enhancing banking supervision, resolution frameworks, and governance of asset management companies. They should continue to improve the effectiveness of the AML/CFT regime, as agreed with the Financial Action Task Force (FATF), including by focusing on measures to enhance entity transparency and building upon the Register of Beneficial Ownership Act. They should also monitor pressures on correspondent banking relationships.

MODALITIES OF SUPPORT

- **20.** The RFI is the appropriate instrument for The Bahamas at this juncture. The Bahamas meets the qualification requirements for support under the RFI.
- It has an urgent balance of payments need, which, if not addressed promptly, would result in immediate and severe economic disruption.
- It is not feasible at this stage to put in place an upper-credit-tranche arrangement due to the

- urgent needs facing The Bahamas and the high degree of uncertainty regarding the duration and scale of the COVID-19 pandemic.
- The Bahamas is assessed as having sustainable debt (see Annex I). The Bahamas's capacity to repay the Fund remains adequate. Obligations to the Fund will peak in 2021—when the recovery is underway—and decline steadily to below 1 percent of GDP over the medium term. The relatively high share of credit outstanding as percent of debt service reflects The Bahamas' low level of external indebtedness. Downside risks to the capacity to repay the Fund include a more severe and longer-lasting COVID-19 pandemic and vulnerability to future hurricanes.
- Staff is confident that the authorities will cooperate with the Fund and pursue the economic
 policies appropriate for addressing the impact of the pandemic, based on the country's track
 record of economic policies and relations with the Fund.
- **21. Staff considers access of 100 percent of quota under the RFI to be appropriate.** The Bahamas does not currently have an IMF arrangement, and access of 100 percent of quota is within the applicable access limits under the GRA.
- The access of 100 percent of quota (SDR 182.4 million or about US\$252 million), together with financial assistance from other IFIs, would provide relief to the sizable BOP and fiscal needs facing The Bahamas, which is facing temporary difficulties in accessing the international capital markets, thereby supporting the country's policy response to the COVID-19 shock. Remaining external financing needs are expected to be filled through other official and private sources and a significant drawdown of international reserves. Overall, gross reserves are expected to remain slightly above both the Fund's reserve adequacy metric and CBOB's statutory minimum of 3 months' imports coverage in 2020.
- The purchase will be channeled to the Ministry of Finance for budget support. In their Letter of Intent, the authorities confirm that a Memorandum of Understanding between the CBOB and the Ministry of Finance related to the obligation of repayment to the Fund will be signed before the purchase. The authorities commit to undertake a safeguards assessment that would need to be completed before the Executive Board approval of any subsequent arrangement to which the safeguards policy applies. The authorities agree to provide Fund staff with the necessary central bank audit reports and to authorize the external auditors of the CBOB to hold discussions with staff.

AUTHORITIES' VIEWS

22. The authorities broadly agree with staff on the economic outlook, which remains subject to significant risks and uncertainty. They foresee a deep recession in 2020 with real GDP contracting between 9 and 15 percent, depending on when the economy reopens and tourism demand from advanced economies resumes. Unemployment could climb to as high as 35 percent. The authorities hope to lift the domestic lockdown measures and reopen air and sea borders by

- July 1. Post-Hurricane Dorian reconstruction efforts—delayed because of the pandemic—should gain pace in the second half of 2020, as domestic containment measures are relaxed. While real GDP is expected to reach pre-crisis levels in 2023 in line with staff projections, the authorities are projecting significantly lower growth in 2021 and higher growth in 2022/2023. They expect the lingering effects of the global COVID-19 travel restrictions and consumer hesitancy to temper the pace of the recovery in tourism demand through the first half of 2021.
- 23. The COVID-19 pandemic will have a profound impact on public finances, including through an unprecedented loss in revenues. The authorities highlighted the severe revenue shortfalls they are experiencing, with April revenues being 50 percent lower than last year. This—together with the measures taken to save lives and livelihoods—will significantly increase budget deficits this fiscal year and next. The authorities are currently targeting a deficit of B\$1326 million for FY2020/21, somewhat higher than staff's projection, given their different recovery profile.
- **24.** The authorities share staff's views on the importance of advancing structural fiscal and governance reforms and safeguarding debt sustainability. They confirmed that the COVID-19 measures will be audited within 9 months of the end of the fiscal year, and results will be published on the government's website, ensuring efficiency and transparency of relevant spending. The government will continue to finalize the new PFM-related laws. These—together with the Fiscal Council—will further enhance fiscal management and discipline. The authorities are also committed to medium-term debt sustainability targets and view the reform of SOEs as particularly promising in generating savings over the medium-term.
- 25. The CBOB sees an urgent need to maintain an adequate level of international reserves. While there are no significant capital outflows at this stage, the CBOB views the recent foreign exchange measures as necessary to preserve reserve adequacy. Repatriating some of the NIB's external assets, representing a small portion of its portfolio, and allowing domestic banks greater latitude in open positions to purchase funds in the interbank market should contribute to foreign exchange liquidity. The CBOB argues that it has adequate systems to monitor the effects on the banking system of these interventions. The CBOB also highlighted their temporary nature and that they will not jeopardize recent progress in exchange control liberalization. The CBOB does not consider expansionary monetary policies to be appropriate at the current juncture. The CBOB agreed that the new central bank law should be adopted without delay.
- 26. The CBOB views recent financial sector measures as appropriate and in line with international best practice. The central bank is in constant consultation with international regulatory bodies and agrees on the need to carefully monitor asset quality and compliance with the regulatory regime in the financial system. The CBOB will also conduct stress tests of the banking sector to better assess the strategies, processes and risk resilience of individual institutions.

STAFF APPRAISAL

- 27. The Covid-19 pandemic comes on the heels of Hurricane Dorian that caused significant economic damage in the fall of 2019. These are significant external shocks to The Bahamas' tourism and related sectors, which account for about 40 percent of GDP and represent the major source of income and employment. Coupled with domestic containment measures, the collapse in tourism will cause a deep recession and an urgent balance-of-payments need. The economic outlook remains subject to an unusually high degree of uncertainty.
- 28. The authorities' response to the pandemic is appropriate. The authorities have introduced fiscal measures to support public health, protect the most vulnerable and cushion the impact of the pandemic on employment. These measures come on top of the recovery and reconstruction measures that were put in place in response to Hurricane Dorian. Staff supports the CBOB's measures to mitigate the impact of the pandemic on the banking sector, but also highlights the need to safeguard financial stability. The temporary relaxation of prudential regulations should be accompanied by close monitoring of NPL classification and prudent risk management practices.
- 29. Once the present crisis subsides, the focus needs to shift to rebuilding buffers and strengthening resilience. Significant and determined fiscal effort will be needed to bring debt on a clear downward path and achieve the long-term targets under the FRA. Actions to achieve this objective could include increasing revenue collection, especially through property taxation, streamlining tax expenditures as well as containing the wage bill and reducing transfers to SOEs. Steps should also be taken to enhance resilience to natural disasters by putting in place mandatory hurricane insurance and strengthening the social safety net. Timely resolution of NPLs is a key objective, while legislative reforms of crisis management and resolution need to be completed.
- **30. Staff supports the authorities' request for an RFI in the amount of SDR 182.4 million (100 percent of quota)**. The unprecedented economic fallout from the COVID-19 pandemic and the urgent balance-of-payments needs justify the authorities' request for emergency financial assistance from the Fund through an RFI. The authorities have reiterated their commitment to prudent policies through the Fiscal Responsibility Act, which is designed to ensure debt sustainability over the long term. Staff assessed The Bahamas' capacity to repay the Fund as adequate.

Table 1. The Ba	hamas:	Select	ted Sc	ocial a	nd Ec	onom	ic Ind	licato	rs		
		I. Soc	cial Indi	cators							
GDP (US\$ millions), 2019		12,827		Poverty	rate (per	cent). 20	013				12.8
GDP per capita (US\$), 2019		33,689		Unemplo				av 2019			9.5
Population (thousands), 2019		381		Infant m	•	"	• •	•	2018		8.3
		73.6), 2010		60
Life expectancy at birth (years), 2019				Human	uevelopi	nent inc	iex (rank), 2019			60
Adult literacy rate, 15 & up (percent), 2007		96									
		II. Econ	omic In	dicators							
	Average				Est.			Projec	tions		
	1991-2018	2016	2017	2018	2019	2020	2021	2022	2023	2024	2025
			(Anı	nual perd	entage	changes	, unless	otherwis	e indica	ted)	
Real sector				•	,	,					
Real GDP	1.3	0.4	0.1	1.6	1.8	-12.5	8.0	3.4	2.6	1.4	1.5
Nominal GDP	3.3	1.6	1.8	2.3	3.2	-11.4	9.8	5.3	4.6	3.4	3.4
GDP deflator	1.9	1.1	1.7	0.7	1.4	1.2	1.7	1.9	2.0	2.0	1.9
Consumer price index (annual average)	2.1	-0.3	1.5	2.3	2.5	2.3	2.3	2.4	2.3	2.3	2.2
Consumer price index (end of period)	2.0	1.0	1.6	2.0	2.5	2.1	2.5	2.3	2.3	2.2	2.2
Unemployment rate (in percent)	11.1	12.2	10.1	10.4	10.7	22.5	17.0	15.2	14.6	14.4	14.4
Gross national saving rate (percent of GDP)	19.6	20.5	13.9	11.8	24.6	11.5	13.2	13.6	14.0	14.7	15.3
Investment rate (percent of GDP)	28.1	26.4	26.3	23.9	24.0	28.7	27.5	26.1	25.5	25.1	25.0
Financial sector											
Credit to the nonfinancial public sector	10.5	12.3	-3.8	6.6	1.5	13.9	11.8	12.4	7.5	4.8	4.3
Credit to the private sector	4.8	-2.0	-3.0	-1.6	0.1	-11.4	9.8	5.3	4.6	3.4	3.4
Broad money	5.6	8.7	1.5	1.0	11.0	-11.4	9.8	5.3	4.6	3.4	3.4
External sector	2.6	12.6		444		64.4	62.2	24.6	40.5	- 4	
Exports of goods and services	3.6	13.6	-1.4	14.4	4.5	-61.4	63.2	21.6	10.5	7.4	6.2
Of which: Travel receipts (gross) Imports of goods and services	3.8 4.6	21.2 -2.2	-2.6 10.2	12.0 4.3	6.7 -6.9	-70.4 -29.5	97.8 21.1	23.5 10.8	9.4 7.2	5.7 2.8	4.4 3.0
imports of goods and services	4.0	-2.2	10.2				۱.۱ک ess other			2.0	5.0
Central government 1/				(III pere	iciii oi c	Di , aine	233 Other	wise in	icatca)		
Revenue and grants	13.3	16.3	17.1	16.6	19.0	17.1	16.3	18.7	19.2	19.8	20.0
Expenditure	15.4	18.8	22.5	20.0	20.7	23.8	25.8	23.5	22.6	21.7	21.6
Expense	13.6	16.9	19.3	18.1	19.2	22.2	23.1	21.3	21.0	20.1	19.9
Net acquisition of nonfinancial assets	1.7	1.9	3.2	1.9	1.5	1.6	2.6	2.2	1.7	1.6	1.7
Overall balance	-2.0	-2.6	-5.4	-3.4	-1.7	-6.7	-9.5	-4.8	-3.5	-1.9	-1.6
Primary balance	-0.3	-0.2	-3.1	-0.8	0.9	-3.6	-5.9	-1.6	-0.4	1.2	1.4
Central government debt	29.2	50.4	54.3	63.3	61.8	72.3	82.6	80.1	80.9	80.0	79.2
External sector											
Current account balance	-5.7	-6.0	-12.4	-12.1	0.7	-17.2	-14.2	-12.5	-11.5	-10.4	-9.7
Change in NIR (increase -) 2/	-0.4	-0.8	-4.2	1.8	-4.4	3.7	0.9	0.1	-0.1	-0.2	-0.5
Central government external debt	6.0	14.6	21.5	20.9	20.0	29.2	30.9	30.4	29.8	29.3	28.6
Memorandum items											
Gross international reserves					4 = 60	4 2 42	4 000	4 0 4 =		1000	4 0 40
(End of period; millions of U.S. dollars)	711	904	1,417	1,196	1,760	1,343	1,233	1,217	1,234	1,266	1,343
(In months of next year's G&S imports)	1.8	2.2	3.3	3.0	6.3	4.0	3.3	3.0	3.0	3.0	3.0
External debt-service ratio	C 4	0.5	10.0	0.3	0.3	22.0	10 7	177	22.2	27.0	20.7
(in percent of exports of G&S)	6.4	8.5	18.0	9.2	9.2	22.9	18.7	17.7	22.2	27.9	20.7
GDP (in millions of Bahamian dollars) Output gap (percent)		1.8	12,150	12,425 2.9	4.0	-10.1	-4.7		-2.8	-2.3	
								-4.4			-1.8
Sources: Central Bank of The Bahamas; Dep	artment of S	tatistics;	Ministry	of Finar	nce; UNI	OP Huma	an Devel	opment	Report;	and Fun	d staff
projections.											
1/ The data refer to fiscal years ending on Ju	une 30.										
2/ Net International Reserves.											

(1)	n millic	ons ot	Baham		illars)					
				Prel.			Pre	,		
	2015/16	2016/17	2017/18	2018/19	2019/20	2020/21	2021/22	2022/23	2023/24	2024/2
			(M	illions of	Bahamian		scal year	1/)		
Revenue	1,928	2,060	2,042	2,422	2,041	1,919	2,415	2,574	2,766	2,89
Taxes	1,676	1,837	1,836	2,197		1,678		2,295	2,469	2,58
Taxes on property	204	233	124	109	99	95	105	116	126	13
Taxes on goods and services	831		, -			1,326		1,769		1,97
of which: VAT	628	638	681	896	834	792	1,031	1,087	1,165	1,2
Taxes on international trade and transactions	641	717	432	444	299	248	338	399	438	46
Other taxes	0	-	-		-	-		10		
Grants	0	0		0	2	0	0	0		
Other revenue	252			226		241	265	280		3
Expenditure	2,231	,	,	2,635		3,041	3,039	3,042		3,12
Expense	2,001							2,820		2,88
Compensation of employees	665					791	825	826		
Goods and Services	310						524	551		6
Interest Payments	275						417	416		42
Subsidies	507							327		34
Grants	16							220		9
Social Benefits	146						198	198		2
Other Expense	81							282		30
of which: Transfers to public entities	0							93		10
Net acquisition of nonfinancial assets	230	383	229	188	186	311	287	223	221	24
Overall Balance	-303	-645	-415	-213	-803	-1,122	-624	-468	-264	-22
Primary Balance	-28	-379	-101	112	-425	-701	-208	-51	168	2
Net acquisition of financial assets	118	372	36	80	66	48	2	45	45	
Net incurrence of liabilities	744	1,157	451	293	869	1,170	626	513	309	2
Debt securities	388	156	671	247	434	940	493	404	243	2
Loans	321	43	13	37	434	230	133	109	66	
of which: Usage of RFI resource (possible)					252				-128	-1
Other net liabilities	34	958	-234	9	0	0	0	0	0	
Memorandum items										
Gross operating balance	-73	-263	-186	-25	-616	-811	-338	-245	-43	
Central government debt	5,965	6,542	7,782	7,881	8,650	9,740	10,360	10,873	11,182	11,4
of which: External	1,753	1,756	2,637	2,553	2,863	3,773	3,930	4,058	4,135	4,2
Central government debt in FRA 2/	5,965	6,542	7,243	7,527	8,396	9,566	10,192	10,873	11,182	11,4
Nominal GDP (In millions of B\$) (FY)	11,845	12,044	12,287	12,754	11,965	11,793	12,933	13,444	13,983	14,4

^{1/} Fiscal year ends June 30.

 $[\]ensuremath{\mathrm{2/}}$ Excludes payment arrears and promissory notes for the resolution of Bank of The Bahamas.

	(lı	n perce	ent of	GDP)						
				Prel.			Pr	oj.		
	2015/16	2016/17	2017/18	2018/19	2019/20	2020/21	2021/22	2022/23	2023/24	2024/2
			(Percent	of GDP, ur	nless othe	rwise spec	ified, fisc	al year 1/)		
Revenue	16.3	17.1	16.6	19.0	17.1	16.3	18.7	19.2	19.8	20
Taxes	14.2	15.2	14.9	17.2	14.9	14.2	16.6	17.1	17.7	17
Taxes on property	1.7	1.9	1.0	0.9	0.8	0.8	0.8	0.9	0.9	(
Taxes on goods and services	7.0	7.4	10.4	12.8	11.5	11.2	13.1	13.2	13.5	1.
of which: VAT	5.3	5.3	5.5	7.0	7.0	6.7	8.0	8.1	8.3	
Taxes on international trade and transactions	5.4	6.0	3.5	3.5	2.5	2.1	2.6	3.0	3.1	
Other taxes	0.0	0.0	0.0	0.1	0.1	0.1	0.1	0.1	0.1	
Grants	0.0	0.0	0.0	0.0	0.0	0.0	0.0	0.0	0.0	
Other revenue	2.1	1.9	1.7	1.8	2.1	2.0	2.0	2.1	2.1	
Expenditure	18.8	22.5	20.0	20.7	23.8	25.8	23.5	22.6	21.7	2
Expense	16.9	19.3	18.1	19.2	22.2	23.1	21.3	21.0	20.1	1
Compensation of employees	5.6	5.9	5.9	5.6	6.6	6.7	6.4	6.1	6.1	
Goods and Services	2.6	4.1	3.4	3.7	3.8	3.8	4.0	4.1	4.1	
Interest Payments	2.3	2.2	2.6	2.5	3.2	3.6	3.2	3.1	3.1	
Subsidies	4.3	5.2	2.7	3.1	2.7	2.8	2.6	2.4	2.5	
Grants	0.1	0.2	0.3	1.0	1.0	1.3	1.0	1.6	0.7	
Social Benefits	1.2	1.1	1.3	1.5	1.9	2.0	1.5	1.5	1.5	
Other Expense	0.7	0.5	1.9	1.8	3.1	3.0	2.5	2.1	2.2	
of which: Transfers to public entities	0.0	0.0	0.5	0.4	0.6	0.7	0.7	0.7	0.7	
Net acquisition of nonfinancial assets	1.9	3.2	1.9	1.5	1.6	2.6	2.2	1.7	1.6	
Overall Balance	-2.6	-5.4	-3.4	-1.7	-6.7	-9.5	-4.8	-3.5	-1.9	-
Primary Balance	-0.2	-3.1	-0.8	0.9	-3.6	-5.9	-1.6	-0.4	1.2	
Net acquisition of financial assets	1.0	3.1	0.3	0.6	0.6	0.4	0.0	0.3	0.3	
Net incurrence of liabilities	6.3	9.6	3.7	2.3	7.3	9.9	4.8	3.8	2.2	
Debt securities	3.3	1.3	5.5	1.9	3.6	8.0	3.8	3.0	1.7	
Loans	2.7	0.4	0.1	0.3	3.6	2.0	1.0	0.8	0.5	
of which: Usage of RFI resource (possible)					2.1				-0.9	-
Other net liabilities	0.3	7.9	-1.9	0.1	0.0	0.0	0.0	0.0	0.0	
Memorandum items										
Gross operating balance	-0.6	-2.2	-1.5	-0.2	-5.2	-6.9	-2.6	-1.8	-0.3	
Central government debt	50.4	54.3	63.3	61.8	72.3	82.6	80.1	80.9	80.0	7
of which: External	14.8	14.6	21.5	20.0	23.9	32.0	30.4	30.2	29.6	2
Central government debt in FRA 2/	50.4	54.3	58.9	59.0	70.2	81.1	78.8	80.9	80.0	7
Nominal GDP (In millions of B\$) (FY)	11,845	12,044	12,287	12,754	11,965	11,793	12,933	13,444	13,983	14,4

Sources: Ministry of Finance; and IMF staff projections.

2/ Excludes payment arrears and promissory notes for the resolution of Bank of The Bahamas.

^{1/} Fiscal year ends June 30.

						Pr	ojections			
	2016	2017	2018	2019	2020	2021	2022	2023	2024	202
				(In n	nillions of	U.S. dollars)			
Current account balance	-711	-1,509	-1,505	84	-1,953	-1,777	-1,648	-1,583	-1,484	-1,42
Goods (trade balance)	-2,150	-2,538	-2,675	-2,312	-1,515	-1,935	-2,108	-2,185	-2,240	-2,23
Domestic exports	357	401	410	416	307	320	392	465	541	62
Domestic imports	-2,497	-2,926	-3,067	-2,596	-1,805	-2,237	-2,481	-2,630	-2,761	-2,83
Oil	-309	-401	-530	-514	-188	-303	-368	-415	-452	-48
Capital goods	-669	-770	-775	-776	-741	-657	-647	-651	-670	-67
Other domestic imports	-1,518	-1,755	-1,762	-1,306	-876	-1,278	-1,465	-1,564	-1,639	-1,68
Other net exports	-11	-13	-19	-18	-16	-18	-19	-20 1 200	-20	-2
Services	1,564 2,292	1,445 2,111	1,921 2,599	2,110 2,930	-87 719	738 1,690	1,090 2,174	1,209 2,397	1,412 2,542	1,51 2,65
Travel (net) Travel (credit)	2,621	2,111	2,399	3,266	989	1,090	2,174	2,727	2,883	3,01
Travel (debit)	-329	-371	-349	-335	-269	-297	-314	-329	-341	-35
Other services	-728	-666	-679	-820	-807	-953	-1,084	-1,188	-1,129	-1,14
Income and transfers	-125	-416	-751	286	-351	-580	-630	-607	-656	-70
	-123	-410	-731			-300	-030	-007	-030	-70
o/w Hurricane insurance payout				749	251					
Capital and financial account	802	2,021	1,284	488	965	1,667	1,632	1,600	1,517	1,50
Capital transfers	-14	-26	-21	-20	-18	-20	-21	-22	-22	-2
Long-term public sector	219	825	-48	-45	761	579	283	288	-16	
o/w IMF Repayments								-46	-91	-4
Commercial banks' NFA	-306	40	-141	-157	-116	-116	-112	-122	-127	-12
Foreign direct investment	390	305	491	285	265	328	385	430	454	47
Other private capital 1/	513	878	1,002	424	72	896	1,097	1,025	1,229	1,10
Overall balance	92	513	-221	564	-987	-111	-16	1,023	32	7,11
Overall balance	32	3.3		304	307	• • • •				
Financing	-92	-513	221	-564	987	111	16	-17	-32	-7
Change in gross reserves (increase -)	-92	-513	221	-564	417	111	16	-17	-32	-7
Financing Gap					483					
IMF RFI					252					
IDB					180					
CDB					50					
MIGA guaranteed commercial loans					88					
				(1	In percent	of GDP)				
Current account balance	-6.0	-12.4	-12.1	0.7	-17.2	-14.2	-12.5	-11.5	-10.4	-9
Goods (trade balance)	-18.0	-20.9	-21.5	-18.0	-13.3	-15.5	-16.0	-15.9	-15.8	-15
Domestic exports	3.0	3.3	3.3	3.2	2.7	2.6	3.0	3.4	3.8	4
Domestic imports	-20.9	-24.1	-24.7	-20.2	-15.9	-17.9	-18.9	-19.1	-19.4	-19
Oil	-2.6	-3.3	-4.3	-4.0	-1.7	-2.4	-2.8	-3.0	-3.2	-3
Capital goods	-5.6	-6.3	-6.2	-6.0	-6.5	-5.3	-4.9	-4.7	-4.7	-4
Other domestic imports	-12.7	-14.4	-14.2	-10.2	-7.7	-10.2	-11.2	-11.4	-11.5	-11
Other net exports	-0.1	-0.1	-0.2	-0.1	-0.1	-0.1	-0.1	-0.1	-0.1	-C
Services	13.1	11.9	15.5	16.5	-0.8	5.9	8.3	8.8	9.9	10
Travel (net)	19.2	17.4	20.9	22.8	6.3	13.5	16.5	17.4	17.9	18
Travel (credit)	22.0	20.4	23.7	25.5	8.7	15.9	18.9	19.8	20.3	20
Travel (debit)	-2.8	-3.0	-2.8	-2.6	-2.4	-2.4	-2.4	-2.4	-2.4	-2
Other services	-6.1	-5.5	-5.5	-6.4	-7.1	-7.6	-8.3	-8.6	-7.9	-7
Income and transfers	-1.0	-3.4	-6.0	2.2	-3.1	-4.6	-4.8	-4.4	-4.6	-4
o/w Hurricane insurance payout	0	0	0	5.8	2.2	0	0	0	0	
Capital and financial account	6.7	16.6	10.3	3.8	8.5	13.4	12.4	11.6	10.7	10
Capital transfers	-0.1	-0.2	-0.2	-0.2	-0.2	-0.2	-0.2	-0.2	-0.2	-C
Long-term public sector 2/	1.8	6.8	-0.4	-0.3	6.7	4.6	2.2	2.1	-0.1	C
o/w IMF Repayments								-0.3	-0.6	-C
Commercial banks' NFA	-2.6	0.3	-1.1	-1.2	-1.0	-0.9	-0.9	-0.9	-0.9	-0
Foreign direct investment	3.3	2.5	4.0	2.2	2.3	2.6	2.9	3.1	3.2	3
Other private capital	4.3	7.2	8.1	3.3	0.6	7.2	8.3	7.5	8.6	7
Overall balance	0.8	4.2	-1.8	4.4	-8.7	-0.9	-0.1	0.1	0.2	0
Change in GIR (increase -)	-0.8	-4.2	1.8	-4.4	3.7	0.9	0.1	-0.1	-0.2	-0
Memorandum items 3/										
Gross international reserves										
(End of period; millions of U.S. dollars)	904	1,417	1,196	1,760	1,343	1,233	1,217	1,234	1,266	1,34
(In percent of base money)	70.0	97.8	95.6	101.7	87.6	73.2	68.6	66.5	66.0	67
(In months of next year's G&S imports)	2.2	3.3	3.0	6.3	4.0	3.3	3.0	3.0	3.0	3
(In percent of ARA metric; percent)	75.8	131.0	99.1	141.9	107.2					
Nominal GDP (millions of U.S. dollars)	11,938	12,150	12,425	12,827	11,360	12,476	13,140	13,747	14,219	14,70

Nominal GDP (millions of U.S. dollars) 11,938 12,150 12,425 12,827 Sources: Central Bank of The Bahamas; Department of Statistics; and IMF staff projections.

^{1/} Includes errors and omissions.

^{2/} Staff assumes that a quarter of the \$350 million of commercial loans associated with the World Bank's Multilateral Investment Guarantee Agency (MIGA) will be externally issued and disbursed in 2020. Of the \$320 million of IDB loans under discussion, \$125 million (of which \$25 million are investment loans recorded above the line) are assumed to be disbursed in 2020.

^{3/} Reserves as percent of ARA metric amount to 77.4 percent without external support.

							Project	ions		
	2016	2017	2018	2019	2020	2021	2022	2023	2024	202
			(In m	illions of B	ahamian	dollars, en	d of perio	od)		
Central Bank										
Gross international reserves	904	1,417	1,196	1,760	1,343	1,233	1,217	1,234	1,266	1,34
Net international reserves 1/	904	1,417	1,196	1,760	1,091	979	962	1,042	1,202	1,34
Net domestic assets	388	32	55	-29	795	1,058	1,165	1,167	1,071	99
Credit to nonfinancial public sector (net)	713	381	436	353	353	353	353	353	353	3
Of which: Central Government	717	390	504	396	396	396	396	396	396	3
Other	-325	-348	-381	-382	442	705	812	814	718	6-
Reserve money	1,292	1,450	1,252	1,731	1,533	1,684	1,774	1,856	1,919	1,9
Currency held by the private sector	426	439	460	489	433	475	500	524	542	5
Liabilities with financial institutions	866	1,011	792	1,243	1,101	1,209	1,273	1,332	1,378	1,4
Financial system										
Net foreign assets	679	1,153	1,071	1,790	1,237	1,240	1,335	1,537	1,824	2,0
Of which: Commercial banks and OFIs	-225	-265	-125	30	145	262	374	495	622	7
Net domestic assets	6,252	5,885	6,037	6,103	5,754	6,436	6,750	6,922	6,926	6,9
Credit to nonfinancial public sector, net	2,668	2,566	2,735	2,775	3,161	3,534	3,971	4,267	4,473	4,6
Central Government, net	2,551	2,383	2,539	2,621	2,973	3,313	3,717	3,979	4,152	4,3
Credit to private sector	6,171	5,983	5,886	5,892	5,218	5,730	6,035	6,314	6,531	6,7
Other	-2,587	-2,664	-2,584	-2,564	-2,625	-2,828	-3,256	-3,659	-4,079	-4,4
Liabilities to the private sector (broad money)	6,930	7,037	7,109	7,893	6,990	7,677	8,086	8,459	8,750	9,0
Money	2,461	2,654	2,728	3,248	2,877	3,159	3,328	3,481	3,601	3,7
Currency	281	293	310	337	298	328	345	361	373	3
Demand deposits	2,180	2,361	2,418	2,912	2,579	2,832	2,983	3,120	3,228	3,3
Quasi-money	4,470	4,383	4,381	4,644	4,113	4,517	4,758	4,978	5,149	5,3
	(Ch	ange in pe	rcent of li	abilities to	the priva	te sector a	at the beg	inning of	the period)
Net foreign assets	6.2	6.8	-1.2	10.1	-7.0	0.1	1.2	2.5	3.4	3
Net domestic assets	2.5	-5.3	2.2	0.9	-4.4	9.8	4.1	2.1	0.0	(
Credit to nonfinancial public sector	4.6	-1.5	2.4	0.6	4.9	5.3	5.7	3.7	2.4	2
Credit to private sector	-2.0	-2.7	-1.4	0.1	-8.5	7.3	4.0	3.4	2.6	2
Liabilities to private sector (broad money)	8.7	1.5	1.0	11.0	-11.4	9.8	5.3	4.6	3.4	3
Money	6.1	2.8	1.1	7.3	-4.7	4.0	2.2	1.9	1.4	
Quasi-money	2.6	-1.2	0.0	3.7	-6.7	5.8	3.1	2.7	2.0	2
				(Annu	al percent	age chan	ge)			
Net domestic assets	2.6	-5.9	2.6	1.1	-5.7	11.9	4.9	2.6	0.0	(
Credit to nonfinancial public sector	12.3	-3.8	6.6	1.5	13.9	11.8	12.4	7.5	4.8	2
Credit to private sector	-2.0	-3.0	-1.6	0.1	-11.4	9.8	5.3	4.6	3.4	3
Liabilities to private sector (broad money)	8.7	1.5	1.0	11.0	-11.4	9.8	5.3	4.6	3.4	3
Money	18.8	7.9	2.8	19.1	-11.4	9.8	5.3	4.6	3.4	3
Quasi-money	3.9	-1.9	-0.1	6.0	-11.4	9.8	5.3	4.6	3.4	3

Table 5. The Bahamas: Final	ent, unle							
(iii pere	2012	2013	2014	2015	2016	2017	2018	2019
Capital Adequacy								
Regulatory capital to risk-weighted assets	29.1	31.1	32.8	33.3	28.6	32.5	32.3	28.1
Regulatory Tier I capital to risk-weighted assets		•••			27.0	31.0	31.4	27.0
Capital to assets	26.3	26.5	25.9	27.0	26.0	26.5	18.4	15.2
Credit to economic sectors 1/								
Nonfinancial corporations	24.3	22.5	19.0	18.0	17.2	15.5	16.4	16.3
Households	73.3	73.7	75.6	75.6	75.3	77.5	74.7	73.1
Financial institutions	0.3	0.3	0.3	0.3	0.3	0.3	0.4	0.4
Government	2.1	3.6	5.1	6.0	7.3	6.7	8.5	10.2
Asset Quality ^{2/3/}								
Nonperforming loans to total gross loans	13.6	15.3	15.3	14.2	11.4	9.2	8.3	7.2
Nonperforming loans net of provisions to capital	27.8	32.5	29.3	22.8	15.5	12.0	7.3	5.4
Specific provisions to nonperforming loans ^{3/}	33.0	29.5	41.1	47.5	56.0	52.0	68.6	76.4
Profitability								
Return on assets	1.5	1.4	-1.2	1.9	2.0	1.8	2.3	2.4
Return on equity	5.9	5.4	-4.6	7.0	7.9	6.8	8.5	10.6
Noninterest expenses to gross income	40.8	47.1	66.3	47.4	48.4	52.1	48.0	49.0
Personnel expenses to noninterest expenses	51.2	50.3	34.8	46.8	44.0	40.8	42.6	40.2
Liquidity ^{2/}								
Liquid asset to total assets	20.2	21.8	22.6	24.1	25.9	29.0	26.6	29.6
Liquid asset to short-term liabilities 4/	31.2	34.0	34.4	37.0	37.8	42.7	38.3	40.9
Memo items ^{2/}								
Total private sector credit to GDP	61.8	61.6	58.1	53.4	52.1	49.2	47.4	45.9
Spread between domestic lending and deposit rates	8.9	9.4	10.4	10.9	11.3	10.8	10.5	9.9
Loans to assets	74.0	72.8	72.2	70.6	69.1	64.8	67.9	62.4

Sources: Central Bank of The Bahamas and IMF staff calculations.

^{1/} In percent of total credit.

^{2/} Includes the two largest credit unions.

^{3/ 2018 &}amp; 2019 data does not include Credit Union data for Asset Quality

^{4/} Short-term liabilities are defined as resident deposits.

	2019	2020
Financing needs	492	1,536
Current account deficit	(72)	1,953
Net payment to the IMF	0	0
Reserve accumulation (+= increase)	564	(417)
Financing sources	257	965
Capital account	(20)	(18)
Financial account	277	983
o/w: FDI (net)	285	265
Public sector (net)	(39)	761
Exceptional financing	0	0
Errors and omissions	235	0
Financing gap	0	571
Prospective financing		571
IMF - RFI		252
IDB		180
CDB		50
MIGA guaranteed commercial loans		88
Residual financing gap		0

	Projections								
	2020	2021	2022	2023	2024	2025			
Fund obligations based on existing and prospective credi	t								
Total (in millions of SDRs)	1.7	1.9	1.9	47.5	92.4	45.8			
Principal (in millions of SDRs)	0.0	0.0	0.0	45.6	91.2	45.6			
Charges/interest (in millions of SDRs)	1.7	1.9	1.9	1.9	1.2	0.2			
Total (in millions of US dollars)	2.4	2.7	2.7	66.4	129.5	64.5			
Principal (in millions of US dollars)	0.0	0.0	0.0	63.7	127.9	64.2			
Charges/interest (in millions of US dollars)	2.4	2.7	2.7	2.6	1.6	0.3			
Total obligations based on existing and prospective credi	t								
in percent of GDP	0.0	0.0	0.0	0.5	0.9	0.4			
In percent of exports of goods and services	0.1	0.1	0.1	1.7	3.1	1.5			
In percent of debt service	0.6	0.8	0.5	16.4	19.2	19.0			
In percent of quota	0.9	1.1	1.1	26.0	50.6	25.1			
In percent of gross international reserves	0.2	0.2	0.2	5.4	10.2	4.8			
und credit outstanding									
In millions of SDRs	182.4	182.4	182.4	136.8	45.6	0.0			
In millions of U.S. dollars	252.6	253.5	254.3	191.2	63.9	0.0			
in percent of GDP	2.2	2.0	1.9	1.4	0.4	0.0			
In percent of exports of goods and services	14.3	8.8	7.3	4.9	1.5	0.0			
In percent of debt service	66.3	79.1	47.6	47.3	9.5	0.0			
In percent of quota	100.0	100.0	100.0	75.0	25.0	0.0			
In percent of gross international reserves	18.8	20.6	20.9	15.5	5.0	0.0			
In percent of public external debt	7.6	6.6	6.4	4.7	1.5	0.0			
Net use of Fund credit									
Total (in millions of SDRs)	182.4	0.0	0.0	-45.6	-91.2	-45.6			
Disbursements (millions of SDRs)	182.4	0.0	0.0	0.0	0.0	0.0			
Repayments and repurchases (millions of SDRs)	0.0	0.0	0.0	45.6	91.2	45.6			
Total (in millions of US dollars)	252.6	0.0	0.0	-63.7	-127.9	-64.2			
Disbursements (millions of US dollars)	252.6	0.0	0.0	0.0	0.0	0.0			
Repayments and repurchases (millions of US dollars)	0.0	0.0	0.0	63.7	127.9	64.2			
Memorandum items:									
exports of goods and services (millions of US dollars)	1765.0	2880.1	3501.9	3868.7	4153.2	4409.1			
ublic sector external debt service (millions of US dollars)	381.1	320.6	534.7	404.1	674.9	339.6			
Public sector external debt (millions of US dollars)	3318.1	3851.5	3993.9	4096.7	4169.5	4203.7			
Quota (millions of SDRs)	182.4	182.4	182.4	182.4	182.4	182.4			
Quota (millions of US dollars)	252.6	253.5	254.3	254.9	255.8	256.7			
Gross international reserves (millions of US dollars)	1343.3	1232.5	1216.8	1234.0	1266.3	1343.3			
GDP (millions of US dollars)	11360.1	12475.8	13140.1	13747.3	14219.4	14705.3			

Annex I. Debt Sustainability Analysis

The Bahamas' government debt remains sustainable, but the sharp increase in debt, especially external debt, increases the vulnerability of the debt path to downside risks.

- 1. Central government debt is projected to increase from 61.8 percent of GDP in FY2018/19 to 82.6 percent of GDP by FY2020/21, after which it gradually declines to **79.2** percent over the medium term. External debt is expected to increase from 20 to 32.0 percent of GDP from FY2018/19 to FY2020/21. As a result, the risk to the debt level is assessed as "red" in the heatmap.
- 2. The Bahamas were hit by two consecutive major shocks in FY2019/20: Hurricane Dorian and the COVID-19 pandemic. Government revenue will decline sharply as a result of the sudden stop in tourism and the domestic lockdowns/curfews. In addition, the government is facing significant spending pressures to mitigate the adverse impact of the pandemic and Hurricane Dorian. Nevertheless, the authorities remain committed to achieve the long-term debt target of 50 percent of GDP, and fiscal consolidation will restart after the COVID-19 crisis wanes.
- 3. Stress tests show that the most adverse shock would be another major hurricane (combined macro-fiscal shock II in DSA Figure 4). The Bahamas is exposed to significant hurricane risk every year. A major hurricane can have devastating effects on infrastructure and housing, paralyzing the local economy. Such a scenario could push the central government debt-to-GDP ratio to slightly above 100 percent in FY2020/21. A contingent liability shock and a combined macro-fiscal shock could raise public debt to beyond 90 percent of GDP.
- 4. Significant additional downside risks stem from prolonged disruptions due to COVID-19. Tightening global and domestic financial market conditions would be another risk as the government will face substantial financing needs in FY2020/21.
- 5. In the baseline scenario, real GDP contracts by 7.4 percent in FY2019/20 and 2.9 percent in FY2020/21. Growth is expected to rebound in FY 2021/22 and converge to 1.5 percent over the medium term. The primary balance is projected to turn from a surplus of 0.9 percent of GDP in FY2018/19 to a deficit of 3.6 and 5.9 percent of GDP in the current and next fiscal years, respectively. The government plans to finance the FY2020/21 deficit largely by external multilateral and commercial—including with WB MIGA guarantees—borrowing. Over the medium term, the government is expected to resume fiscal consolidation to bring the debt and deficit closer to their fiscal targets under the Fiscal Responsibility Act (FRA). Measures include resuming the reviews of SOE governance, investment incentives, and the pension system, enhancements to public financial management (PFM) to increase expenditure control and efficiency, and revenue administration reforms. However, significant additional fiscal effort will be needed to achieve the 50 percent debt target by FY2030/31. Illustrative staff calculations suggest that an average primary surplus of 4 percent of GDP would be needed starting in FY2024/2025, with significantly faster consolidation than in the current baseline already beginning in FY2022/23.

THE BAHAMAS

6. The debt sustainability analysis covers only central government debt. In addition to formal loans and debt securities, the DSA includes the promissory note to the Bank of The Bahamas and arrears to domestic sectors accumulated by the past administrations (total 4.5 percent of GDP). Most government debt is medium- and long-term and denominated in domestic currency.

Figure 1. The Bahamas: The Public Sector Debt Sustainability Analysis (DSA) – Baseline Scenario

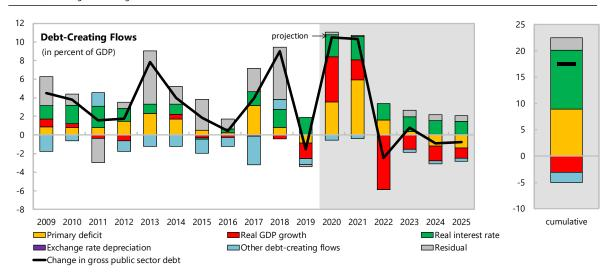
(In percent of GDP unless otherwise indicated)

Debt, Economic and Market Indicators 1/

	A			Projec	As of May 08, 2020							
	2009-2017	^{2/} 201	8 2019	2020	2021	2022	2023	2024	2025	Sovereign Spreads		
Nominal gross public debt	42.2	63.	61.8	72.3	82.6	80.1	80.9	80.0	79.2	EMBIG (bp	o) 3/	536
Public gross financing needs	5.9	14.	0.8	10.9	14.0	9.9	11.6	11.1	9.1	5Y CDS (b	p)	894
Real GDP growth (in percent)	-0.2	8.0	2.7	-7.4	-2.9	7.8	2.0	2.0	1.5	Ratings	Foreign	Local
Inflation (GDP deflator, in percent)	1.6	1.2	1.1	1.3	1.5	1.8	1.9	2.0	1.9	Moody's	Baa3	Baa3
Nominal GDP growth (in percent)	1.5	2.0	3.8	-6.2	-1.4	9.7	4.0	4.0	3.4	S&Ps	BB	BB
Effective interest rate (in percent) 4/	5.2	4.8	4.2	4.8	4.9	4.3	4.0	4.0	3.8	Fitch	n.a.	n.a.

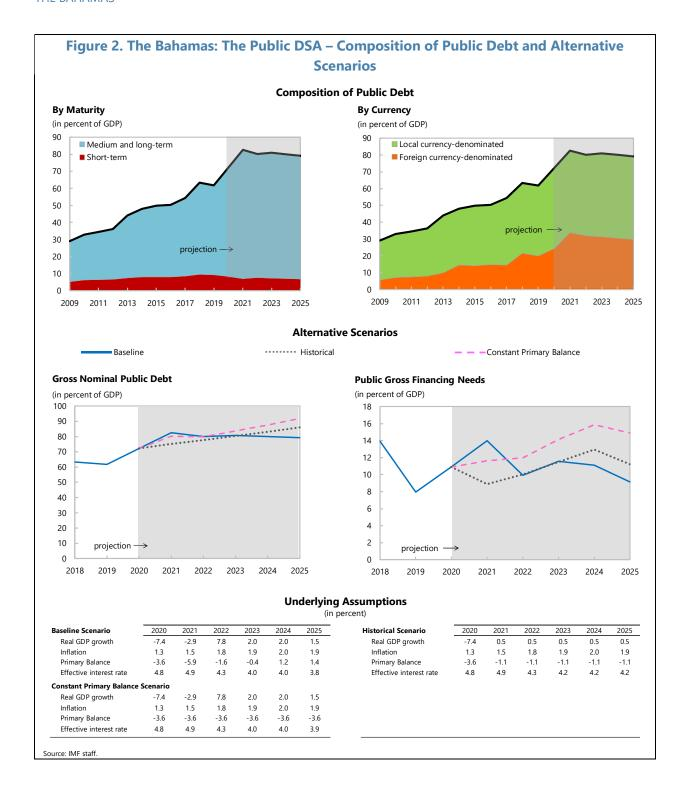
Contribution to Changes in Public Debt

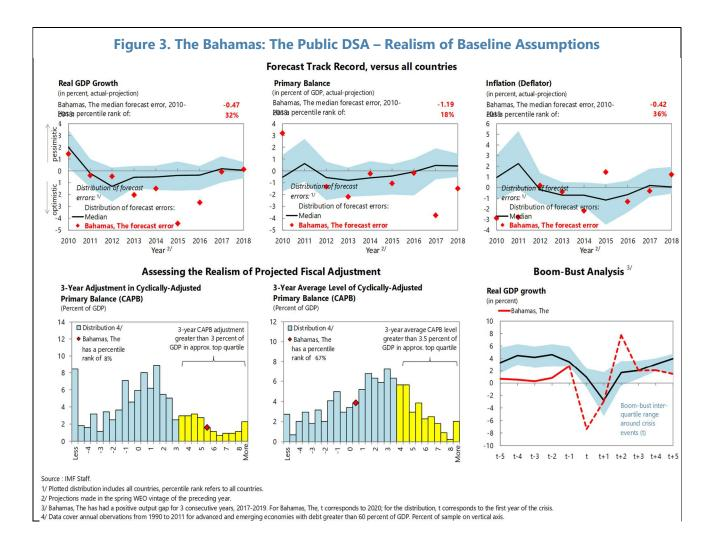
	Actual			Projections								
_	2009-2017	2018	2019	2020	2021	2022	2023	2024	2025	cumulative	debt-stabilizing	
Change in gross public sector debt	3.3	9.0	-1.5	10.5	10.3	-2.5	0.8	-0.9	-0.8	17.4	primary	
Identified debt-creating flows	1.4	3.4	-1.3	10.2	10.2	-2.5	0.1	-1.6	-1.4	15.1	balance ^{9/}	
Primary deficit	1.3	8.0	-0.9	3.6	5.9	1.6	0.4	-1.2	-1.4	8.9	0.0	
Primary (noninterest) revenue and gr	ants 14.2	16.6	19.0	17.1	16.3	18.7	19.2	19.8	20.0	111.0		
Primary (noninterest) expenditure	15.6	17.4	18.1	20.6	22.2	20.3	19.5	18.6	18.6	119.9		
Automatic debt dynamics 5/	1.2	1.5	0.2	7.2	4.6	-4.1	0.1	0.0	0.3	8.1		
Interest rate/growth differential 6/	1.2	1.5	0.2	7.2	4.6	-4.1	0.1	0.0	0.3	8.1		
Of which: real interest rate	1.2	1.9	1.9	2.4	2.5	1.8	1.6	1.5	1.4	11.2		
Of which: real GDP growth	0.0	-0.4	-1.7	4.8	2.1	-5.8	-1.5	-1.6	-1.1	-3.1		
Exchange rate depreciation 7/	0.0	0.0	0.0									
Other identified debt-creating flows	-1.1	1.1	-0.6	-0.6	-0.4	0.0	-0.3	-0.3	-0.3	-2.0		
Net acquisition of assets (negative)	-1.1	-0.3	-0.6	-0.6	-0.4	0.0	-0.3	-0.3	-0.3	-2.0		
Contingent liabilities	0.0	0.0	0.0	0.0	0.0	0.0	0.0	0.0	0.0	0.0		
Promissory note for bank resolution	0.0	1.4	0.0	0.0	0.0	0.0	0.0	0.0	0.0	0.0		
Residual, including asset changes 8/	1.9	5.6	-0.3	0.3	0.1	0.0	0.7	0.6	0.6	2.3		

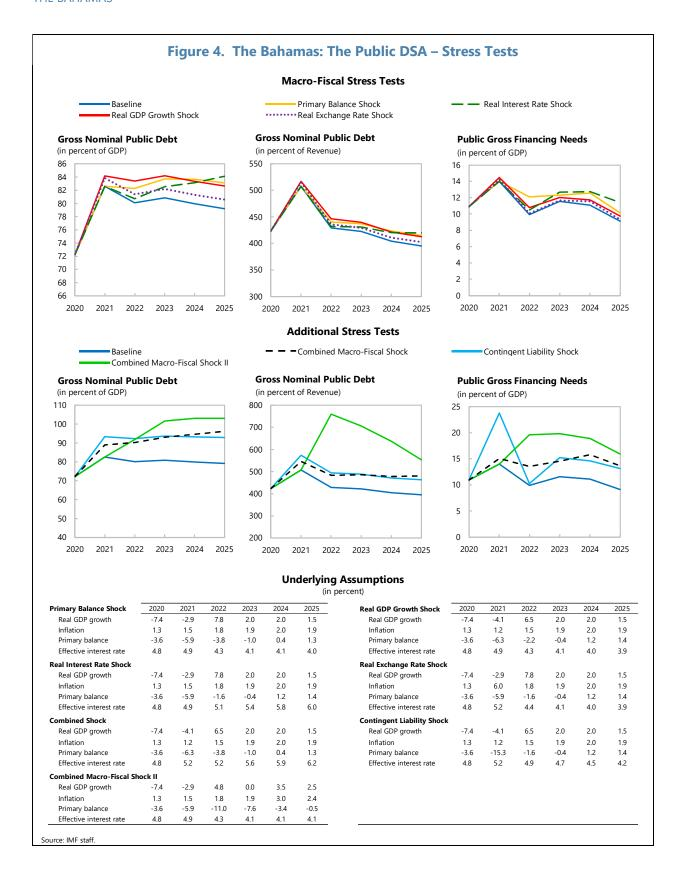


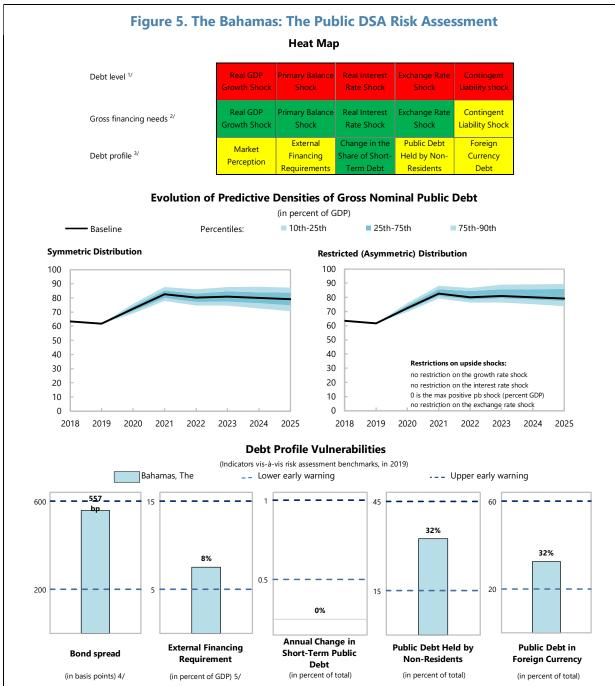
Source: IMF staff.

- 1/ Public sector is defined as central government. All the analyses are based on fiscal year (July June).
- 2/ Based on available data.
- 3/ Long-term bond spread over U.S. bonds.
- 4/ Defined as interest payments divided by debt stock (excluding guarantees) at the end of previous year.
- 5/ Derived as $[(r \pi(1+g) g + ae(1+r)]/(1+g+\pi+g\pi))$ times previous period debt ratio, with r = interest rate; $\pi =$ growth rate of GDP deflator; g = real GDP growth rate; a = share of foreign-currency denominated debt; and e = nominal exchange rate depreciation (measured by increase in local currency value of U.S. dollar).
- 6/ The real interest rate contribution is derived from the numerator in footnote 5 as $r \pi$ (1+g) and the real growth contribution as -g.
- 7/ The exchange rate contribution is derived from the numerator in footnote 5 as ae(1+r).
- 8/ Includes asset changes and interest revenues (if any). For projections, includes exchange rate changes during the projection period.
- 9/ Assumes that key variables (real GDP growth, real interest rate, and other identified debt-creating flows) remain at the level of the last projection year.









Source: IMF staff

1/ The cell is highlighted in green if debt burden benchmark of 70% is not exceeded under the specific shock or baseline, yellow if exceeded under specific shock but not baseline, red if benchmark is exceeded under baseline, white if stress test is not relevant.

2/ The cell is highlighted in green if gross financing needs benchmark of 15% is not exceeded under the specific shock or baseline, yellow if exceeded under specific shock but not baseline, red if benchmark is exceeded under baseline, white if stress test is not relevant.

3/ The cell is highlighted in green if country value is less than the lower risk-assessment benchmark, red if country value exceeds the upper risk-assessment benchmark, yellow if country value is between the lower and upper risk-assessment benchmarks. If data are unavailable or indicator is not relevant, cell is white.

Lower and upper risk-assessment benchmarks are:

200 and 600 basis points for bond spreads; 5 and 15 percent of GDP for external financing requirement; 0.5 and 1 percent for change in the share of short-term debt; 15 and 45 percent for the public debt held by non-residents; and 20 and 60 percent for the share of foreign-currency denominated debt.

4/ Long-term bond spread over U.S. bonds, an average over the last 3 months, 08-Feb-20 through 08-May-20.

5/ External financing requirement is defined as the sum of current account deficit, amortization of medium and long-term total external debt, and short-term total external debt at the end of previous period.

Appendix I. Letter of Intent

Nassau, Bahamas May 22, 2020

Ms. Kristalina Georgieva Managing Director International Monetary Fund Washington, D.C.

Dear Ms. Georgieva:

Since early March 2020, the Government of The Bahamas has taken proactive steps to contain the spread of the COVID-19 pandemic. Despite these efforts, the number of Bahamians with confirmed infections have been rising, and so have the number of casualties. As of late-May, we reported 97 cases of COVID-19 with 11 deaths. As part of our firm commitment to minimize the cost of the pandemic on the lives and livelihoods of the citizens of The Bahamas, we have closed air and sea borders to incoming passengers and enforced daily curfews on weekdays with full lockdowns during weekends.

The COVID-19 crisis comes on the heels of Hurricane Dorian, the strongest storm in The Bahamas' recent history, which resulted in a tragic loss of life and severe damage. As a result of the pandemic, we are now facing a sudden stop of tourism, an industry which is critical to our economy. Reconstruction of Hurricane Dorian related damage has also come to an abrupt halt. Our preliminary projections indicate that real GDP will contract by over 10 percent in 2020, while unemployment will exceed 20 percent. These developments have given rise to significant fiscal and balance of payments needs.

To protect our citizens and the economy, our government has undertaken several measures:

- As part of a comprehensive pandemic response strategy, we appointed an Economic Recovery
 Committee to advise the government on ways to jumpstart the economy following the COVID19 crisis, with a focus on job-creation and stimulating small business development. The recently
 established National Food Committee will steer the collaboration among public institutions, the
 private sector and civil society organizations to improve food distribution, especially to the most
 vulnerable groups.
- As a result of the COVID-19 crisis and the sudden stop in tourism, we are experiencing an
 unprecedented decline in our revenues. At the same time, we are implementing temporary and
 targeted fiscal measures of about 4 percent of GDP to mitigate the impact of the pandemic on
 the economy. These include provisions for unemployment assistance, food and social support,
 tax deferrals, and business loans. In response to the damage caused by Hurricane Dorian, we
 also introduced broad-based tax exemptions for the hurricane-affected islands and increased
 spending on social protection and infrastructure.

- We will adhere to best practices in procurement and contract awards related to the pandemic, ensuring transparency and ease of tracking of COVID-19 expenditures in the budget. We have recently re-established the Audit Committee to strengthen implementation of recommendations by internal and external audits. The Auditor General is empowered to undertake regular audits of public procurement. We will publish procurement contracts of crisis mitigation spending, including beneficial ownership information of companies awarded procurement contracts, report quarterly on COVID-19 mitigation spending, and such spending will be audited by the Auditor General in accordance with international best practice within 9 months of the end of the fiscal year, and auditing results will be published on the government's website. We will also ask the Auditor General to quantify the revenue losses that are directly associated with the COVID-19 pandemic.
- The Central Bank of The Bahamas (CBOB) has maintained short-term interest rates at historically low levels and ensured ample liquidity in the foreign exchange market and throughout the banking system. It has encouraged banks and credit unions to consider loan moratoria. This will be done without relaxing credit standards. We will provide guidance so banks' estimates of expected credit losses are robust and timely, and ask for regular loan portfolio reviews and risk assessments by banks to measure the pandemic's impact on financial conditions and asset quality.

Against this background, the Government of The Bahamas requests emergency financing from the IMF in the equivalent of SDR 182.4 million (about US\$252 million), equivalent to a purchase of 100 percent of quota under the Rapid Financing Instrument (RFI) to proactively respond to the severe balance of payments needs. Coupled with our own reserves and support by the Inter-American Development Bank and Caribbean Development Bank, this disbursement will help us fill the external gap in 2020 and the fiscal financing gaps in FY2019/20 and FY2020/21.

We are determined to protect The Bahamas' hard-won reforms and advance our structural agenda after the COVID-19 crisis:

- We are committed to prudent policies through the Fiscal Responsibility Act, which is designed to ensure the sustainability of our debt over the long term. To ensure compliance with the FRA over the medium term, we intend to embed sunset clauses in the new budget for the temporary measures put in place in response to COVID-19 and Hurricane Dorian and resume various measures planned before Hurricane Dorian (including the review and reform of investment incentives, reform of tax administration, and review and reform of SOEs to make them selfsustained entities) once the COVID-19 crisis abates. We will also develop detailed contingency plans to protect priority spending, including on social assistance, healthcare and key infrastructure projects. In addition, we will take steps to increase revenue collection, contain the wage bill and reduce transfers to SOEs at a measured pace over the coming years.
- We intend to finalize the Public Procurement Law—which will modernize our procurement system and bring it in line with international best practice—by end-June this year. We also plan

to submit the Public Financial Management Bill and the Public Debt Management Bill to Parliament by end-2020.

• We will continue to develop our foreign exchange and debt markets, and to upgrade institutions, notably by approving the new Central Bank Law, which, among others, limits lending to the government. We have made good progress in implementing several action items agreed with the Financial Action Task Force (FATF) to strengthen our AML/CFT regime. As a result, in February 2020, the FATF made an initial determination that The Bahamas has largely completed its action plan, to be confirmed through an on-site visit. The latter has been delayed due to the COVID-19 pandemic. We will work closely with the FATF and continue taking the appropriate measures to ensure that The Bahamas adheres to international best practice.

The Government of The Bahamas will maintain an open dialogue with the IMF. We are committed to ensuring continued macroeconomic stability and will avoid any measures or policies that would exacerbate balance of payments difficulties. We do not intend to impose new or intensify existing restrictions on the making of payments and transfers for current international transactions, trade restrictions for balance of payments purposes, or multiple currency practices, or to enter into bilateral payments agreements, which are inconsistent with Article VIII of the Fund's Articles of Agreement.

In line with the IMF safeguards policy, we commit to undergoing a safeguards assessment in connection with the RFI. We will provide IMF staff with the Central Bank of The Bahamas' most recently completed external audit reports and authorize our external auditors to hold discussions with IMF staff. Given that financing from the IMF will be disbursed for budget support, a framework agreement will be established between the Central Bank of The Bahamas and the Ministry of Finance on the respective responsibilities for servicing financial obligations to the IMF.

We authorize the IMF to publish this Letter of Intent and the staff report for the request for disbursement under the RFI.

Sincerely yours,

/s/

Peter Turnquest

Deputy Prime Minister and

Minister of Finance of The Bahamas

/s/

John Rolle

Governor of the Central Bank of The Bahamas

Statement by Louise Levonian, Executive Director for the Bahamas and Garima Vasishtha, Senior Advisor to the Executive Director June 1, 2020

Overview

The Bahamas is grappling with a two-fold setback. In September 2019, hurricane Dorian struck the islands of Abaco and Grand Bahama – the third and second largest economic cities, respectively. The hurricane, which was the strongest storm in the recent history of The Bahamas, disrupted a positive economic trajectory, imposing significant social, economic, and human costs. During the first quarter of 2020, initial steps had been taken on the long road to recovery and reconstruction, although significant infrastructure and social needs remained. Then, within a very short period, the COVID-19 pandemic brought tourism – a sector at the heart of the Bahamian economy – and most other economic activity to a grinding halt. Post-Dorian reconstruction efforts also came to a standstill as a result.

In dealing with these twin external shocks, The Bahamas' priority has been to protect the health and safety of people and provide adequate social support. Strong and proactive measures have been taken to slow the spread of COVID-19, strengthen public health capacity, and cushion the economic impact of the pandemic on vulnerable individuals and small businesses. Nevertheless, the unprecedented nature of the shocks has given rise to significant fiscal and balance of payments needs. The upcoming hurricane season presents additional risks.

Considering the foregoing, the Government of The Bahamas has requested emergency financing from the Fund under the Rapid Financing Instrument (RFI) in the amount of SDR 182.4 million, equivalent to 100 percent of quota. This assistance will help meet the urgent balance of payments needs associated with the massive drop in tourism and the increased health spending.

The COVID-19 Pandemic and Policy Response

As of end-May, the number of confirmed COVID-19 cases has reached 100, with 11 reported deaths. The Bahamas put in place decisive measures to contain the spread of the virus, including social distancing measures, school closures, closure of all airports and seaports to incoming flights and vessels (including domestic inter-island travel). While weekday curfews and weekend lockdown measures remain in place, preparations are underway for a phased and gradual reopening of various islands and some sectors of the economy, depending on the evolution of COVID-19 cases. A possible opening of commercial travel on or before July 1 is being considered.

An Economic Recovery Committee, comprising both public and private sector entities, has been established to help guide a comprehensive pandemic response strategy. Authorities have announced a range of temporary and targeted fiscal support measures, amounting to roughly 4 percent of GDP, to address the fallout of the pandemic. Key initiatives include grants and subsidized loans for small businesses; direct cash assistance for unemployment; payroll support for large employers in the form of tax credits and deferrals to prevent further layoffs; and food assistance and other social services.

The Central Bank of The Bahamas' (CBOB) near-term response has centered around maintaining sustainable foreign exchange market conditions, domestic financial stability, and targeted accommodation of distressed borrowers. The CBOB has encouraged domestic banks and credit unions to provide 3-month loan moratoria for households and businesses bearing the brunt of the pandemic. Forbearance will be provided for borrowers who maintained their accounts in good standing prior to the onset of the pandemic.

In addition, the CBOB has taken the following temporary measures to ensure reserve adequacy. First, until a recovery is entrenched, the CBOB has suspended resident access to foreign exchange for international capital market investments through the Bahamas Depository Receipts and the Investment Currency Market. Second, commercial banks have been given a more relaxed margin within which to sell foreign exchange to the public, before they are able to draw on the CBOB's foreign reserves. Third, the CBOB has suspended exchange control approvals of dividend payments for commercial banks in order to preserve buffers. Fourth, the CBOB has requested the National Insurance Board to liquidate some of its external investments and bring the proceeds back onshore. The CBOB is continuing to assess the foreign exchange market outlook and stands ready to adopt additional measures, as necessary.

The CBOB has considered the option of further reducing interest rates but has ruled it out in the current context. Expansionary monetary policies, unless accompanied by additional foreign exchange inflows, would only stimulate import spending outside of the productive sector, which would intensify foreign exchange market pressures. Instead, the CBOB's policy has been to use macroprudential tools to encourage credit flow in a targeted manner, including for the recovery needs of businesses and households in existing banking relationships.

Macroeconomic Outlook

The combined fallout from the pandemic and hurricane Dorian is expected to take a heavy toll on the economy. The authorities are projecting a deep recession in 2020, with real economic activity expected to contract somewhere between 9 to 15 percent, depending on when economic activity and tourism resume. The authorities' growth outlook for 2021 is weaker than the staff outlook, as tourism demand is expected to remain subdued in the wake

of the pandemic, with any potential recovery largely contingent on international developments. The unemployment rate is projected to reach as high as 35 percent. The outlook, however, is subject to considerable uncertainty around the path of the pandemic and its economic impacts.

While The Bahamas achieved its fiscal targets for FY2018/19, reflecting three consecutive years of fiscal consolidation, post-hurricane expenditures imposed substantial fiscal costs leading authorities to invoke the 'Exceptional Circumstances Clause' of the Fiscal Responsibility Act. This clause allows for a temporary deviation from fiscal objectives on account of external shocks. The departure from fiscal targets was originally projected to span the next five budget cycles, with compliance resuming in FY2024/25, but the pandemic will now result in a further delay in reaching these targets.

The pandemic and the associated sudden stop in tourism are resulting in a significant reduction in revenues. These revenue shortfalls, combined with the costs associated with post-hurricane reconstruction efforts and the pandemic-related increases in social welfare and health care spending, are expected to weigh heavily on the fiscal outturns this fiscal year and next. Nevertheless, recognizing the importance of responsible fiscal policy to maintain macroeconomic stability and policy credibility, The Bahamas is committed to achieving the fiscal deficit target of 0.5 percent of GDP by FY2026/27 and the debt target of 50 percent of GDP by FY2030/31.

The overall outlook for the financial sector remains stable, with average capital buffers well in excess of international benchmarks and commercial banks maintaining their cautious lending stance. However, external reserves are projected to decline significantly in 2020 owing to a reduction in foreign currency receipts related to the halt in tourism and a rise in spending on imports for reconstruction efforts.

Notwithstanding these challenges, and in keeping with the commitment to transparency and public sector accountability, The Bahamas is determined to ensure that the comprehensive reforms embarked upon prior to hurricane Dorian are continued, as soon as conditions permit. These include the finalization of the various public financial and debt management bills; the transformation of the state-owned enterprises into more self-sustaining entities; and pursuing measures to increase revenue collections—all of which remain high on the policy reform agenda. Enhancing resilience to natural disasters is also a top priority. The government also commits to publishing information on the use of loan proceeds, the bulk of which will be earmarked for revenue replacement, and to have the utilization of these proceeds audited and reported on by the Auditor General.

The Bahamas has made good progress in implementing action items agreed with the Financial Action Task Force (FATF) to strengthen the AML/CFT framework. Recognizing these efforts, the FATF made an initial determination that The Bahamas has largely completed its action plan. Additionally, in February, the European Union removed The

Bahamas from its list of Non-Cooperative Jurisdictions for Tax Purposes, highlighting recent advances in improving information exchange.

Conclusion

The Bahamas highly values the engagement with the Fund and appreciates the Fund's responsiveness during this global crisis. Like many other economies in the Caribbean and around the world, The Bahamas is facing unparalleled disruptions from the COVID-19 pandemic. Authorities' continued commitment to reform together with support from the Fund and other international partners will play a key role in dealing with the crisis.