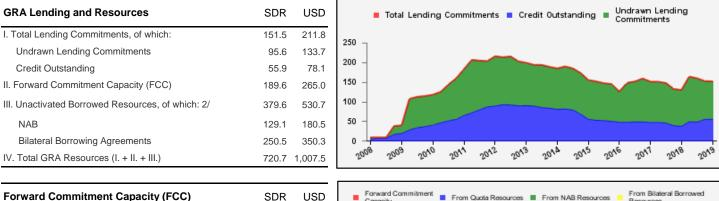


Weekly Report on Key Financial Statistics

Table 1. Key Indicators 1/

as of February 28, 2019

(In billions of SDRs, unless indicated otherwise)



Forward Commitment Capacity (FCC)	SDR	USD
I. Usable resources (a) + (b)	363.9	508.7
(a) Fund quota resources	363.9	508.7
(b) Fund borrowed resources		
II. Undrawn balances under GRA lending commitments	95.6	133.7
Precautionary 3/	64.7	90.4
Non-precautionary	30.9	43.2
III. Uncommitted usable resources (I - II)	268.3	375.0
IV. Repurchases one-year forward	4.5	6.3
V. Repayments of borrowed resources one-year forward	3.2	4.4
VI. Prudential balance	80.0	111.9
VII. Forward commitment capacity (III + IV - V - VI) 4/	189.6	265.0
(a) From Quota resources	189.6	265.0
(b) From NAB resources		
(c) From Bilateral Borrowed resources		
PRGT Lending and Resources	SDR	USD
I. Total Lending Commitments, of which:	7.5	10.4

la. Undrawn lending commitments

III. Uncommitted Loan Resources (II. - Ia.)

Ib. Loans Outstanding

Rates

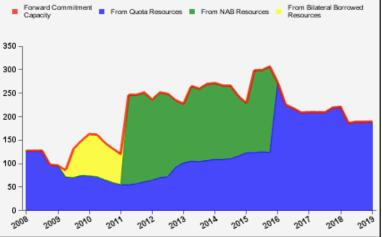
1 SDR = USD

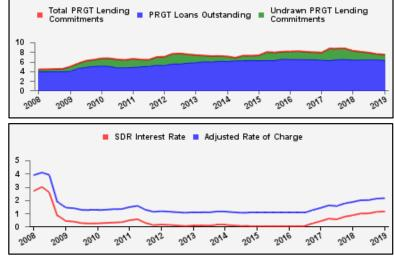
SDR Interest Rate

Adjusted Rate of Charge

Adjusted Rate of Remuneration

II. Undrawn Loan Resources





1/ -- Indicates zero value, zero indicates amounts less than SDR 0.05 billion. Totals may not add due to rounding.

2/ Excludes 20% prudential balance and borrowing lines of participants/members that are currently not in the FTP; for the NAB, also excludes borrowing lines of participants that have not yet adhered to the NAB as well as any outstanding NAB claims and undrawn committed resources under current NAB-eligible arrangements.

1.2

6.3

15.2

14.0

1.6

8.8

21.2

19.6

Percent

1.39798

1.137

2.142

1.133

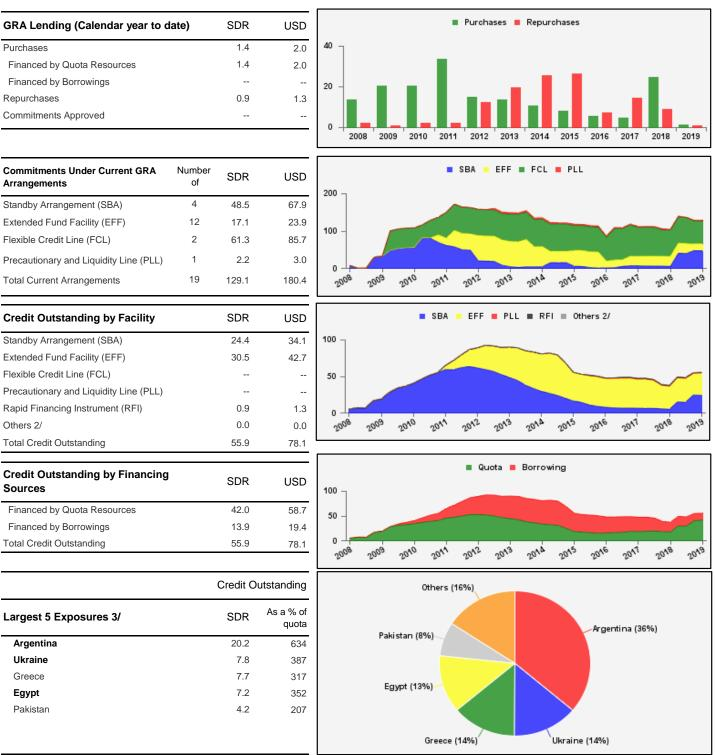
3/ Undrawn balances under arrangements treated as precautionary by the authorities.

4/ Does not include the Bilateral Borrowing Agreements (activated only if the modified FCC is below SDR 100 billion).

Table 2a. Use of GRA Resources 1/

as of February 28, 2019

(In billions of SDRs, unless indicated otherwise)



1/ -- Indicates zero value, zero indicates amounts less than SDR 0.05 billion. Totals may not add due to rounding.

2/ Includes outstanding credit under the former Compensatory Financing Facility; for the chart also includes outstanding credit under the former Emergency

Post Conflict and Natural Disaster Assistance policy. 3/ Members with current arrangements are bolded.

Table 2b. Current Financial Arrangements (GRA)

as of February 28, 2019 (In millions of SDRs, unless indicated otherwise) 1/

Member		Amount	Amount Drawn	Credit Outstanding		Period of Arrangement	
		Undrawn		Amount 2/	As a % of Quota	Effective Date	Expiration Date
Standby Arrangement (4)	48,540	25,832	22,708	30,665			
Argentina	40,714	20,500	20,214	20,214	634	20-Jun-18	19-Jun-21
Iraq	3,831	2,337	1,494	2,163	130	07-Jul-16	06-Jul-19
Jamaica 3/	1,195	1,195		510	133	11-Nov-16	10-Nov-19
Ukraine	2,800	1,800	1,000	7,779	387	18-Dec-18	17-Feb-20
Extended Fund Facility (12)	17,061	6,295	10,766	11,559			
Angola	2,673	1,958	715	715	97	07-Dec-18	06-Dec-21
Barbados	208	173	35	35	37	01-Oct-18	30-Sep-22
Bosnia-Herzegovina	443	316	127	169	64	07-Sep-16	06-Sep-20
Cote d'Ivoire	434	129	305	305	47	12-Dec-16	11-Dec-19
Egypt	8,597	1,433	7,164	7,164	352	11-Nov-16	10-Nov-19
Gabon	464	179	286	286	132	19-Jun-17	18-Jun-20
Georgia	210	90	120	155	74	12-Apr-17	11-Apr-20
Jordan	515	412	103	458	134	24-Aug-16	23-Aug-19
Moldova	86	32	54	120	69	07-Nov-16	06-Nov-19
Mongolia	315	157	157	157	217	24-May-17	23-May-20
Sri Lanka	1,071	356	715	715	124	03-Jun-16	02-Jun-19
Tunisia	2,046	1,061	985	1,281	235	20-May-16	19-May-20
Flexible Credit Line (2)	61,324	61,324					
Colombia 3/	7,848	7,848				25-May-18	24-May-20
Mexico 3/	53,476	53,476				29-Nov-17	28-Nov-19
Precautionary and Liquidity Line (1)	2,151	2,151					
Morocco 3/	2,151	2,151				17-Dec-18	16-Dec-20
Total Current GRA Arrangements (19)	129,076	95,603	33,473	42,224			
Memorandum Items: Credit outstanding from members without Total Credit Outstanding.	current arrangement a	and outright disbu	irsements.	13,657 55,882			

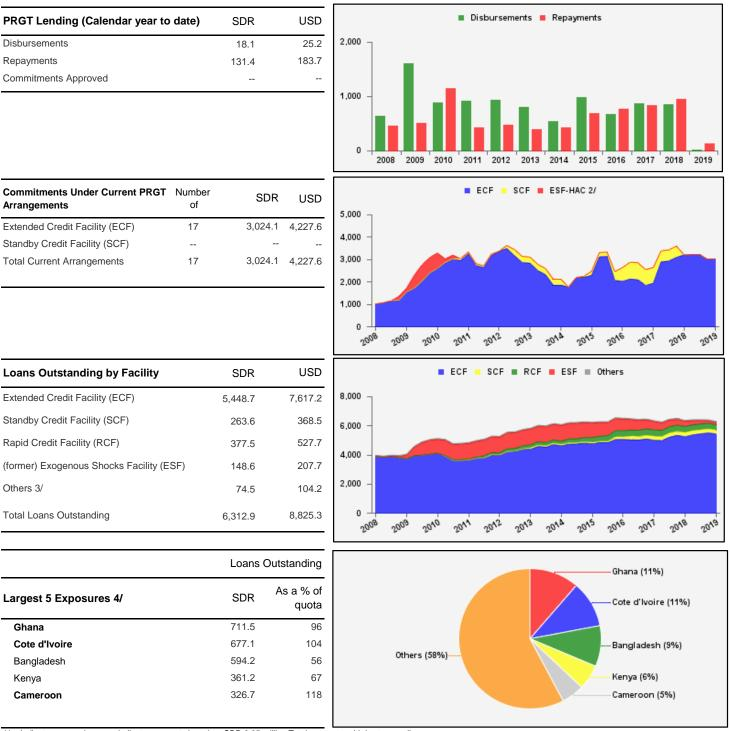
1/ -- Indicates zero value, zero indicates amounts less than SDR 0.5 million. Totals may not add due to rounding.

2/ Includes Credit Outstanding under expired arrangements and outright disbursements.3/ The undrawn commitment of the arrangement is treated as precautionary by the authorities.

Table 3a. Use of Concessional PRGT Resources 1/

as of February 28, 2019

(In millions of SDRs, unless indicated otherwise)



1/ -- Indicates zero value, zero indicates amounts less than SDR 0.05 million. Totals may not add due to rounding.

2/ The last commitment under the old ESF-HAC Facility expired on December 3, 2011.

3/ Includes outstanding and overdue loans under the (former) Structural Adjustment Facility and Trust Fund.

4/ Members with current arrangements are bolded.

Table 3b. Current Financial Arrangements (PRGT)

as of February 28, 2019 (In millions of SDRs, unless indicated otherwise) 1/

Member	Amount	Amount Undrawn	Amount Drawn	Loans Outstanding		Period of Arrangement	
	Committed			Amount 2/	As a % of Quota	Effective Date	Expiration Date
Extended Credit Facility (17)	3,024	1,153	1,871	3,764			
Afghanistan	32	10	23	40	12	20-Jul-16	31-Dec-19
Benin	111	48	64	117	94	07-Apr-17	06-Apr-20
Burkina Faso	108	72	36	153	127	14-Mar-18	13-Mar-21
Cameroon	483	166	317	327	118	26-Jun-17	25-Jun-20
Central African Rep.	134	23	111	145	130	20-Jul-16	19-Jul-19
Chad	224	84	140	230	164	30-Jun-17	29-Jun-20
Cote d'Ivoire	217	65	152	677	104	12-Dec-16	11-Dec-19
Ghana	664	133	531	712	96	03-Apr-15	02-Apr-19
Guinea	120	69	52	231	108	11-Dec-17	10-Dec-20
Guinea-Bissau	23	6	17	24	85	10-Jul-15	09-Jul-19
Madagascar	251	94	156	217	89	27-Jul-16	26-Nov-19
Malawi	78	56	22	157	113	30-Apr-18	29-Apr-21
Mauritania	116	66	50	96	75	06-Dec-17	05-Dec-20
Moldova	43	16	27	98	57	07-Nov-16	06-Nov-19
Niger	118	62	56	161	122	23-Jan-17	22-Jan-20
Sierra Leone	124	109	16	259	125	30-Nov-18	29-Jun-22
Togo	176	75	101	119	81	05-May-17	04-May-20
Total Current PRGT Arrangements (17)	3,024	1,153	1,871	3,764			
Memorandum Items:							
Credit outstanding from members without current arrangement and outright loans.				2,549			
Total Credit Outstanding.				6,313			

1/ -- Indicates zero value, zero indicates amounts less than SDR 0.5 million. Totals may not add due to rounding.

2/ Includes Loans Outstanding under expired arrangements and outright loans.